Effective strategies for teaching and learning law: an analysis of student experience and perception







SLS Conference 2009- University of Keele

Carol Withey

University of Greenwich – Department of Law and Criminology



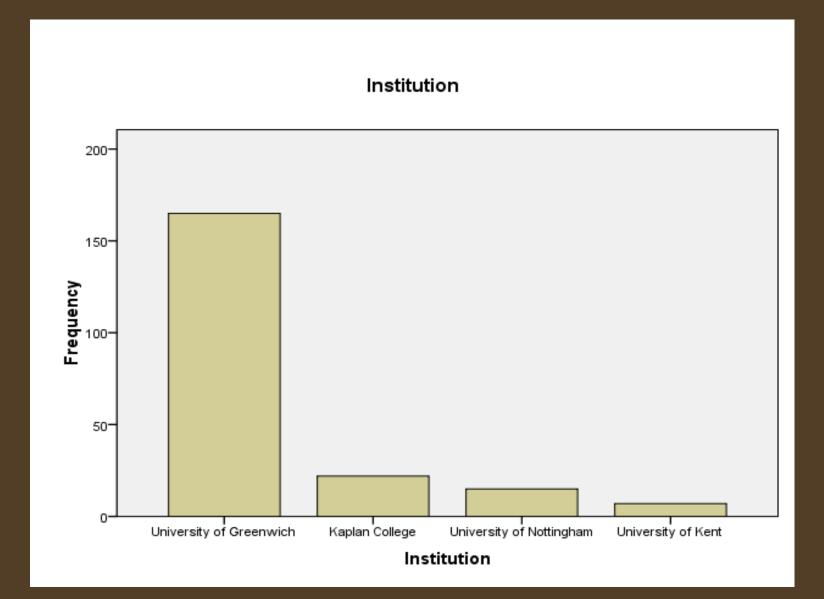
Aim of this paper

- To identify what students determine to be the most effective ways to teach law
- Students were given a teaching and learning questionnaire
- 20 questions designed to assess attitudes towards the main learning forums:
 - Lectures
 - Seminars (tutorials)
 - Other learning resources
 - Independent learning
- Students answered in relation to what had <u>been</u> the most effective methods in the past - <u>not</u> what they considered the least demanding or time consuming methods
- The results can be used to reflect on and shape teaching strategies in relation to law (I am avoiding the 'P' word!)

The participants

 Students predominantly from UoG but also from UoK, UoN and Holborn College (Kaplan)

209 students took part



Possible limitations of the study

- Relatively small number of participants (209)
- Mostly UoG students representative? (UCAS points = 240)
- Stats include whole sample risk institutions other than UoG skew figures- when examined no evidence of this (any differences are noted)
- Comparisons between institutions limited due to differences in numbers / teaching/ cohort (e.g. Lecture numbers)
- Answers depend on individual experience so no constants
- Some students answered as to what they have experienced and like/ dislike, others answer with a view to what they have not experienced and expect
- Some questions required students to tick boxes risk of answering without proper consideration
- In order to analyse statistics by ability used predicted grades

However...

I do believe that some general trends can be drawn from the feedback. Most students from Greenwich (165) :

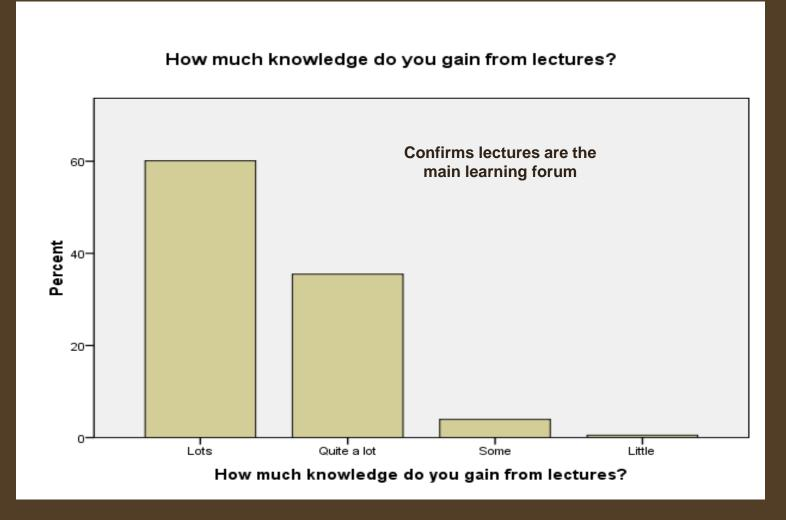
Year	Yr1 – 40 (24%)	Yr2 – 65 (39%	6) Yr3 – 60 (37%)
Gender	48 male (29%)	117 female (71%)	
Ethnicity	White 53 (34%) Black 38 (24%) Asian 48 (31%) Other 18 (11%)		
Age	8- 21 68%	22- 40- 29%	40+ – 3%

The feedback

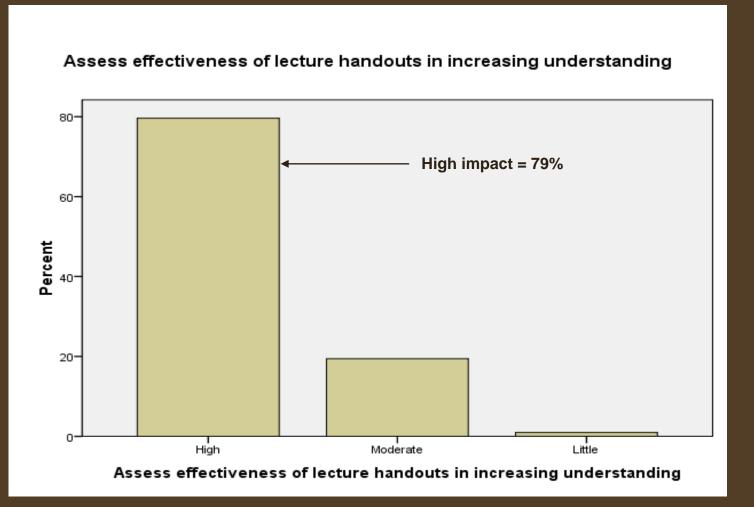
- Please refer to the survey throughout
- For the most part the visuals follow the order of the questions in the survey
- Focusing on most interesting stats and feedback
- Some questions required students to record comments- here only the most frequent responses were recorded
- Where percent scores are given this does not include non responses
- Where questions are analysed in relation to variables, graphs only record frequency (not %)

Lectures

The following graph refers to data from Q18



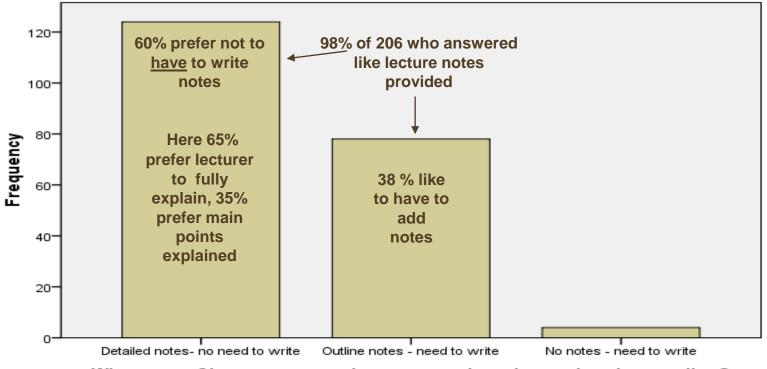
This graph is devised from data re Q 15 which assesses effectiveness of various resources



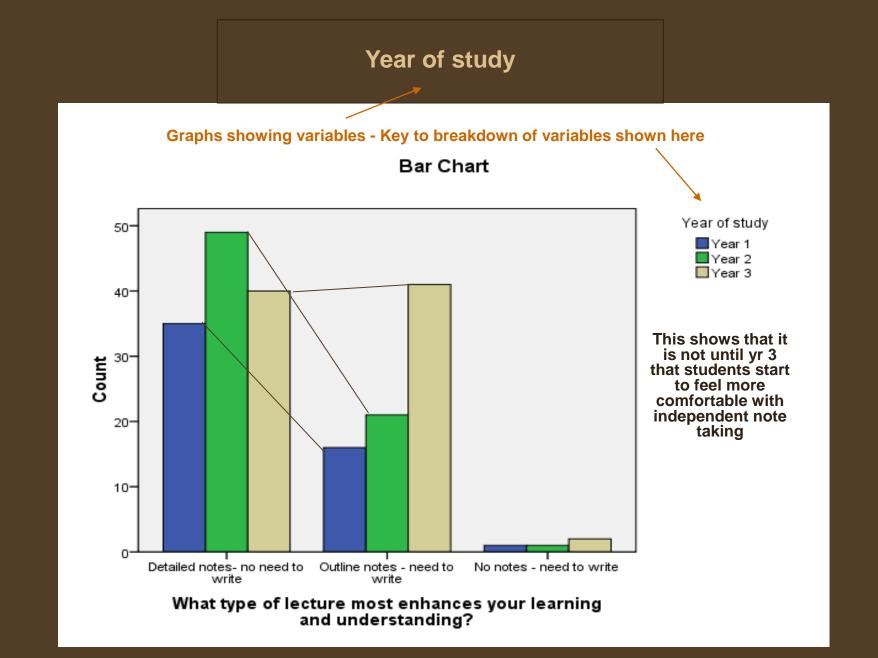
Question 1 – relates to the provision of lecture notes & note taking

This graph combines answers (a) and (b) into one category of "detailed notes"

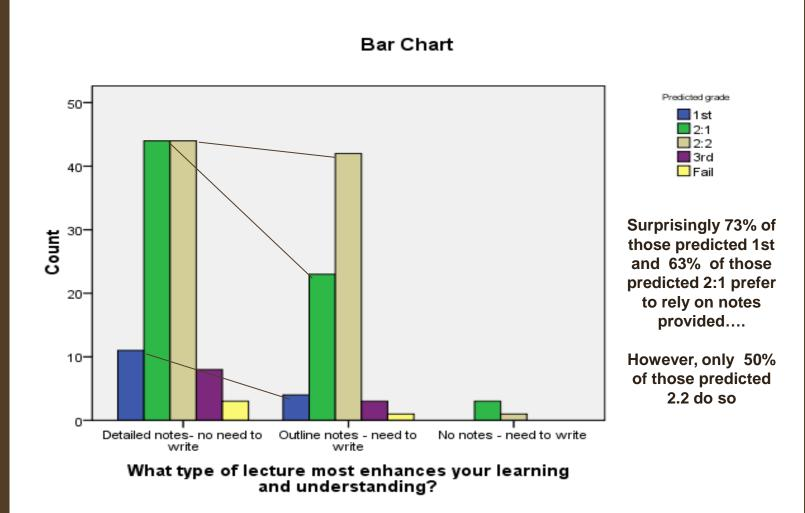
What type of lecture most enhances your learning and understanding?



What type of lecture most enhances your learning and understanding?

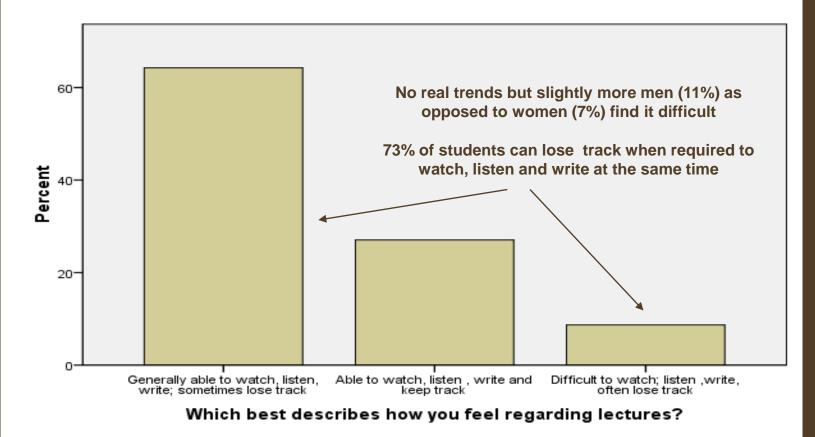


Predicted grade



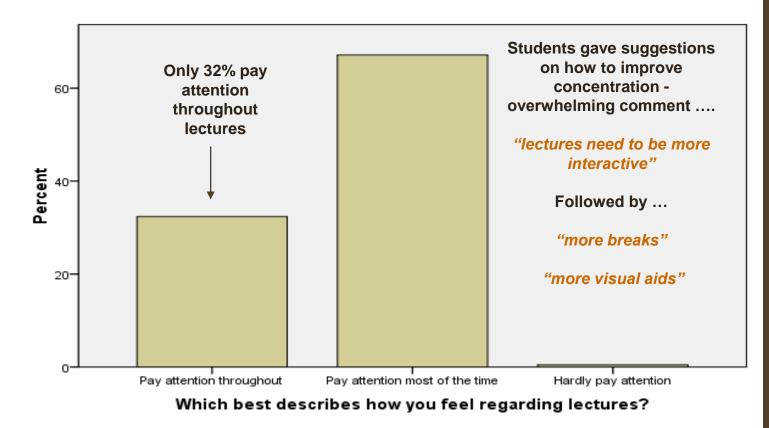
Question 2 – assesses ability to multi task during lectures

Which best describes how you feel regarding lectures?



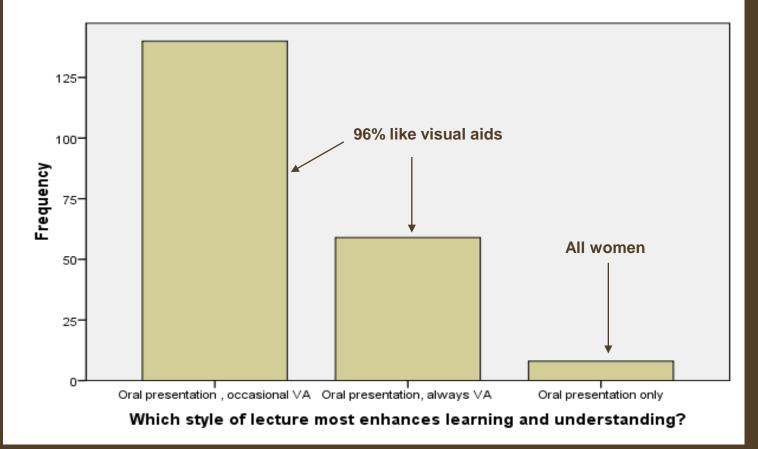
Question 3 - assesses attention span during lectures

Which best describes how you feel regarding lectures?

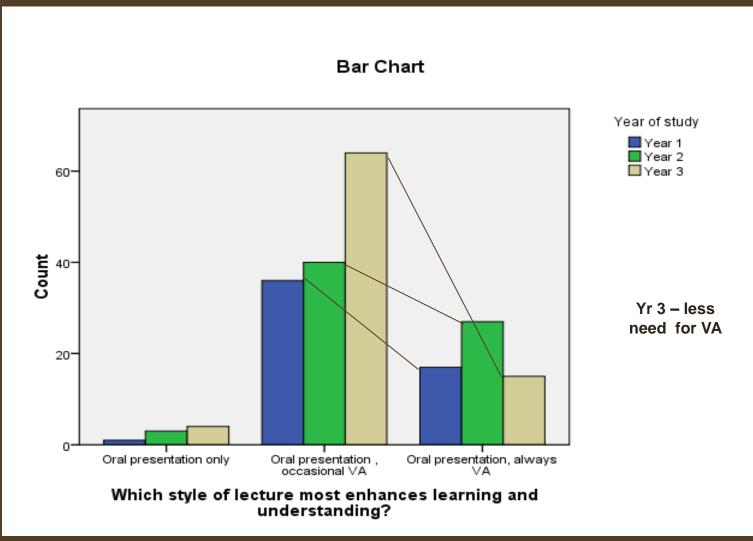


Question 4 - assesses benefit of visual aids (power point, animations, video etc)

Which style of lecture most enhances learning and understanding?

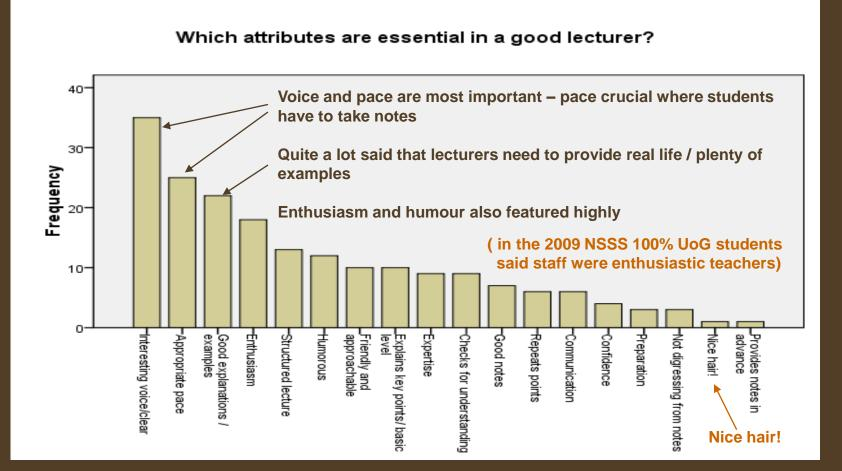


Year of study

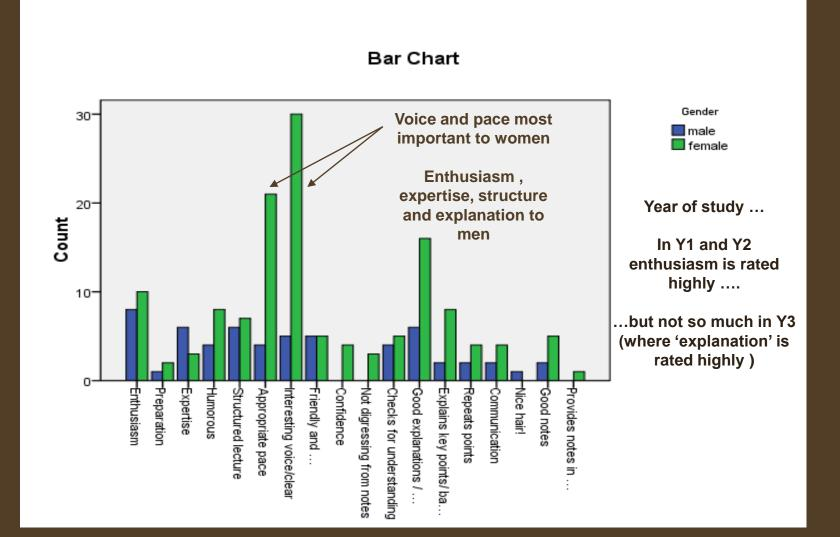


Question 5 - assesses attributes of a good lecturer

(Open question- graph records most popular answers)

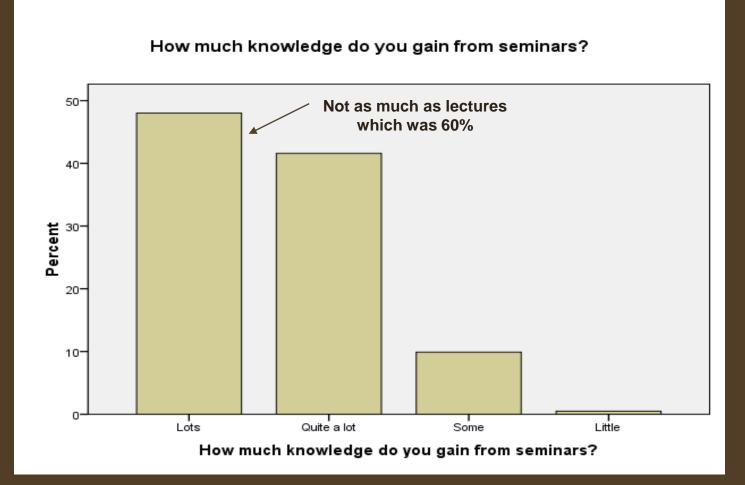


Gender / Year



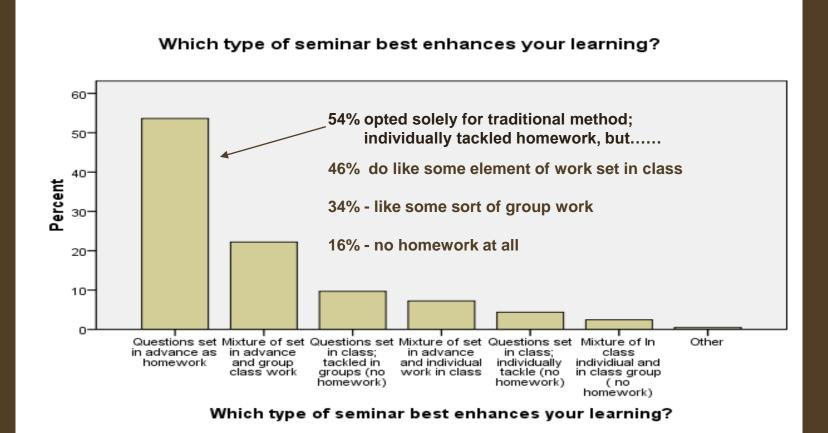
Seminars....

Data from Q18



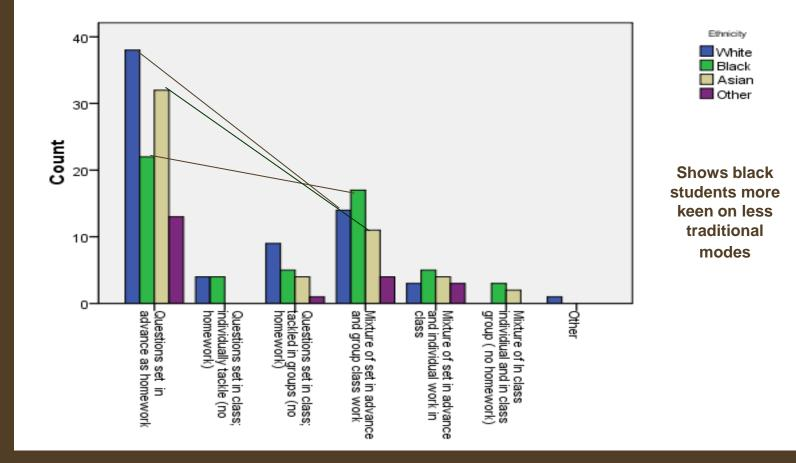
Question 6 – assesses effectiveness of :

(a) homework v class questions(b) individual v group work

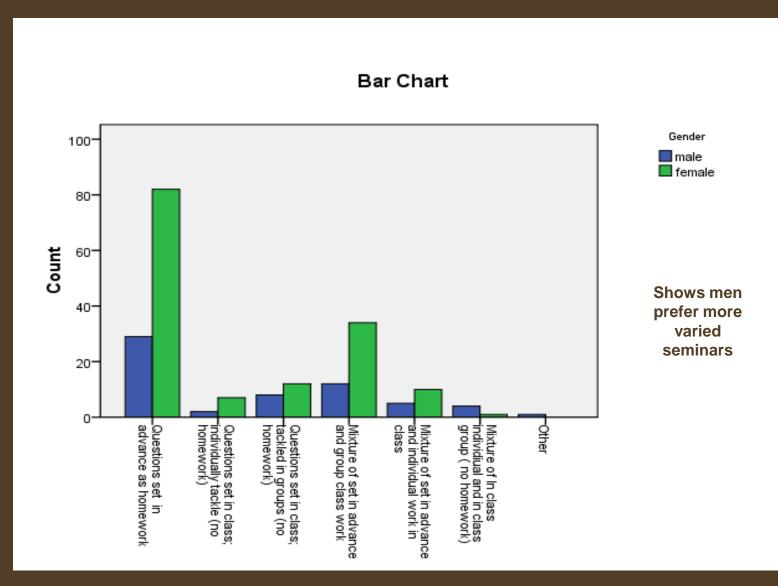


Ethnicity

Bar Chart




Gender



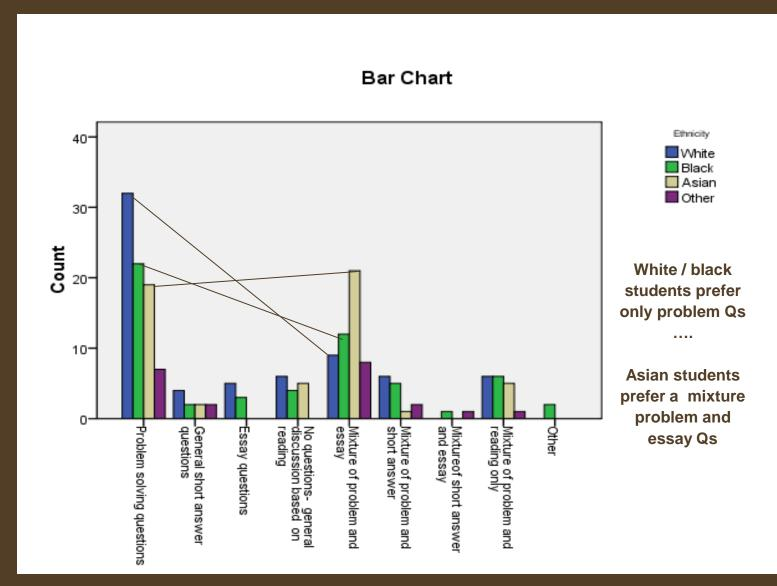
Question 7 – assesses benefit of types of seminar question





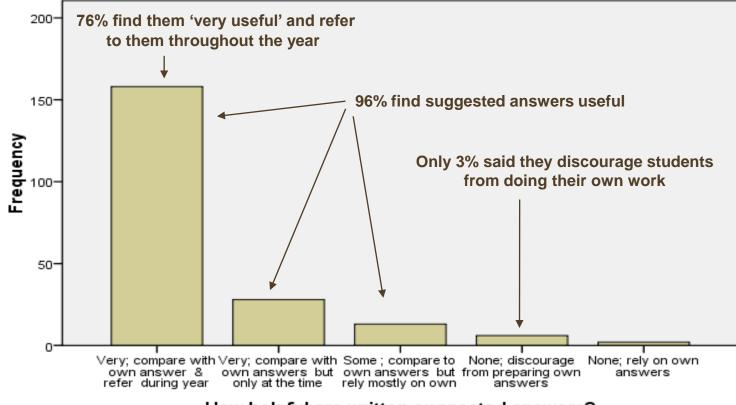
Which type of seminar best enhances your learning?

Ethnicity



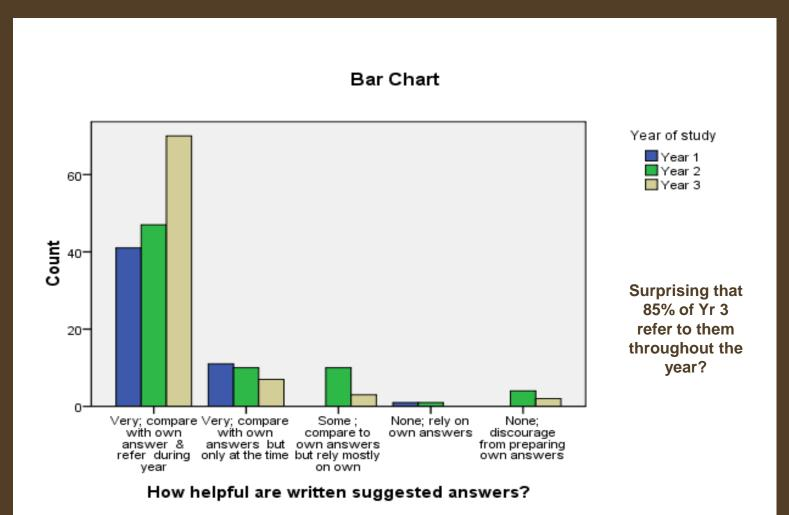
Question 8 - assesses benefit of suggested answers



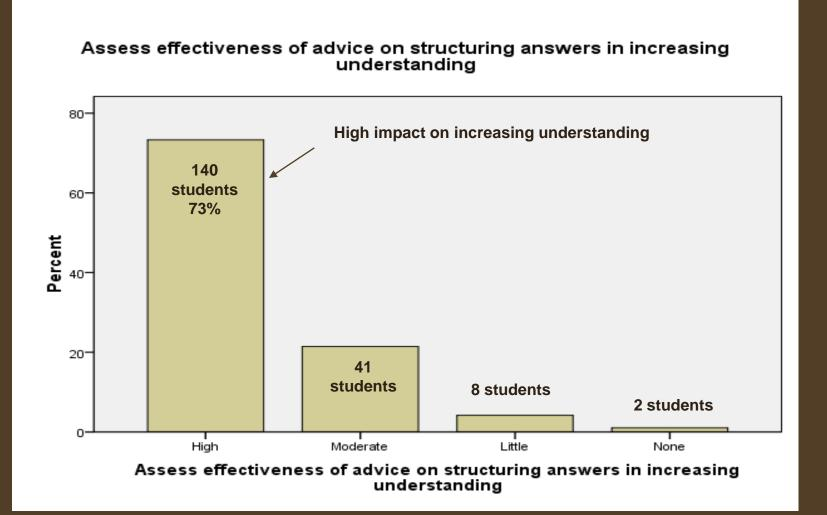


How helpful are written suggested answers?

Year group

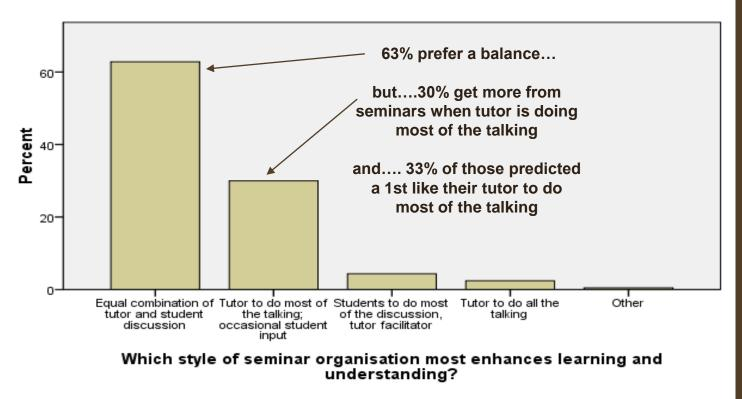


This graph is taken from Q15

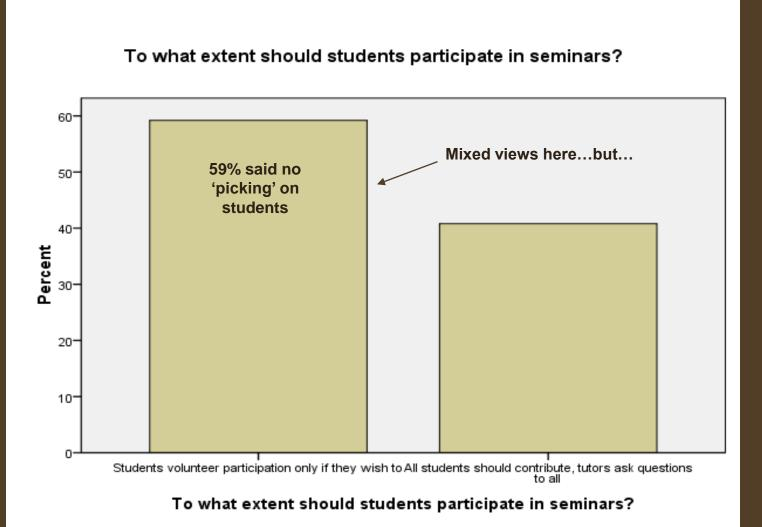


Question 9 – assesses levels of tutor / student participation in seminars

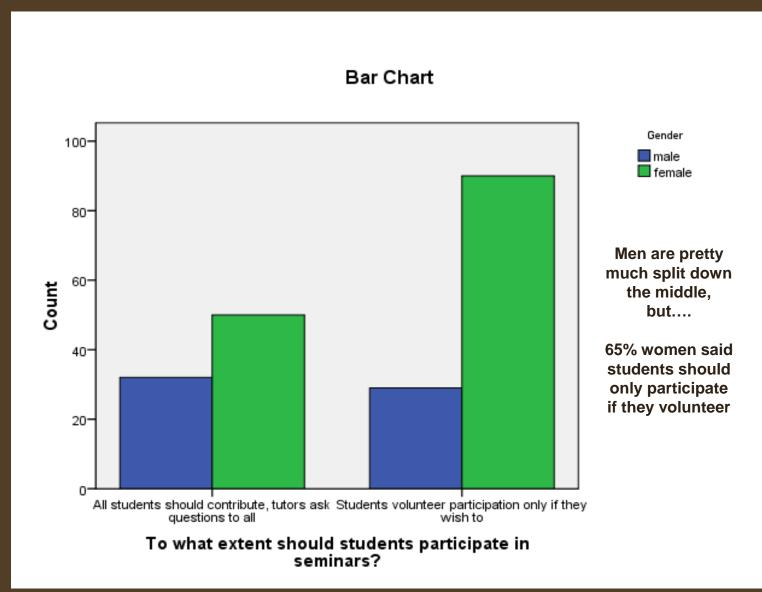
Which style of seminar organisation most enhances learning and understanding?



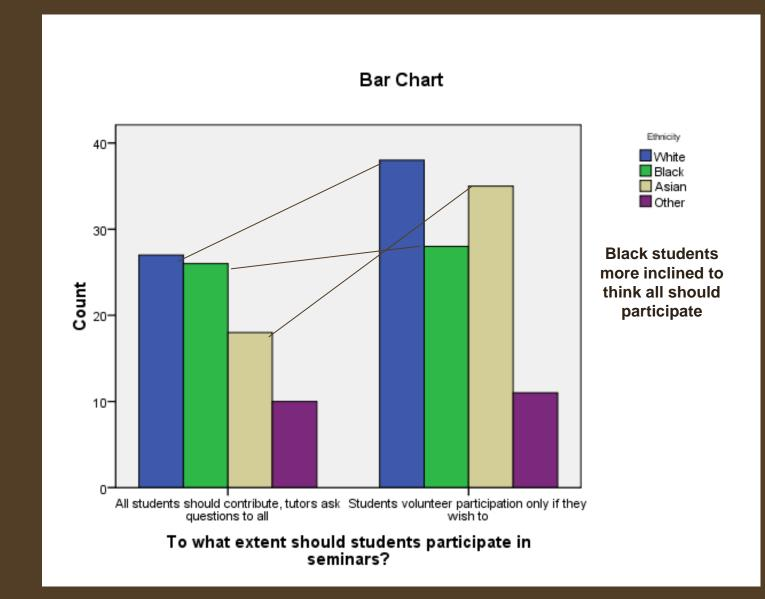
Question 10 - assesses whether all students should be asked to contribute



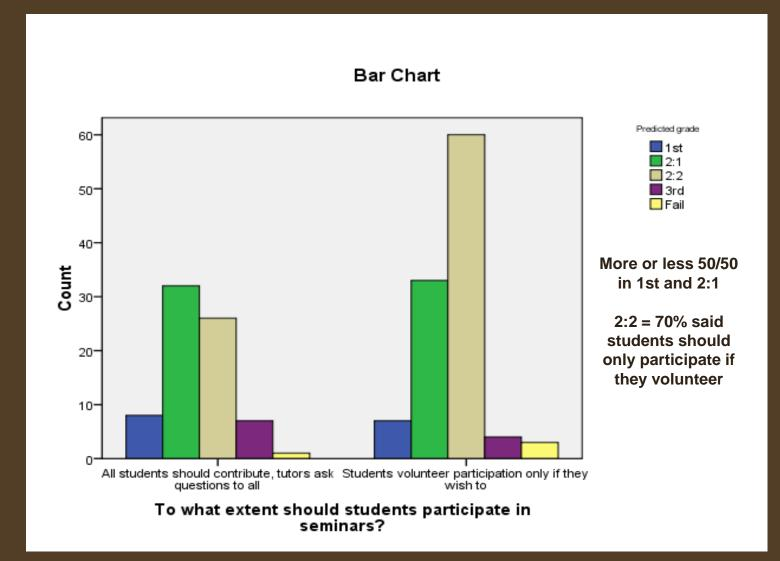
Gender



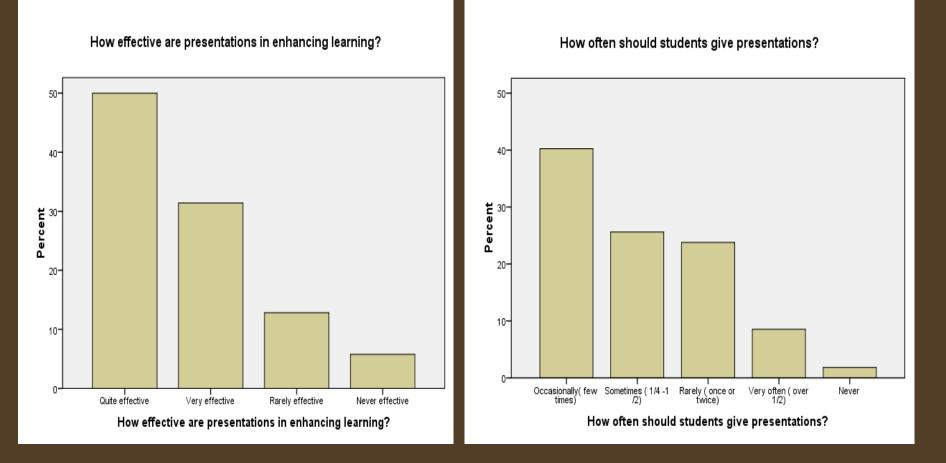
Ethnicity



Predicted grade



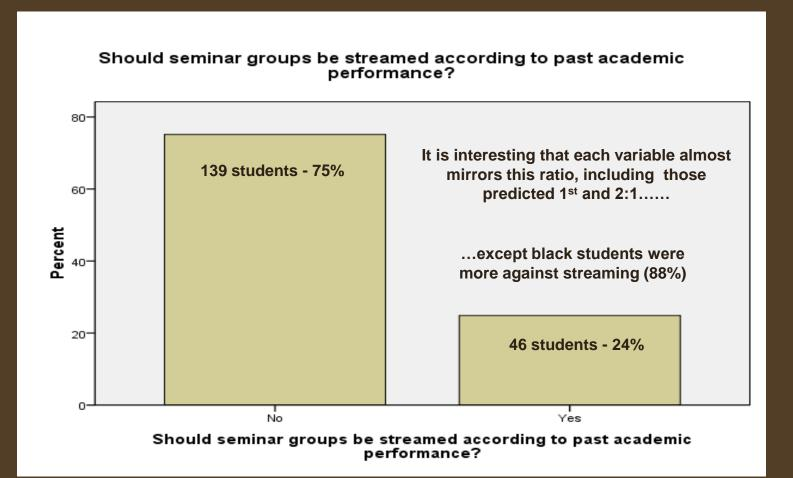
Question 11 and 12- assess the value of giving presentations These 2 charts show UoG only



Although 81% said presentations were 'very' or 'quite' effective in enhancing learning, 66% said they should only give rarely or a few times

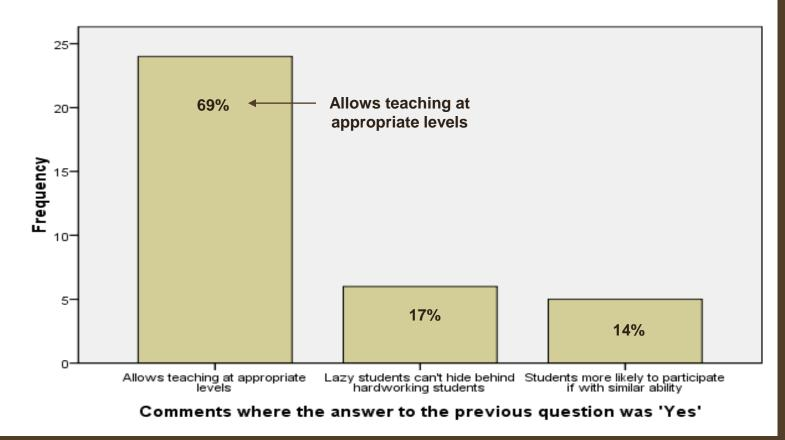
Question 13 – assesses whether seminar groups should be streamed

(discounting 24 non responses)



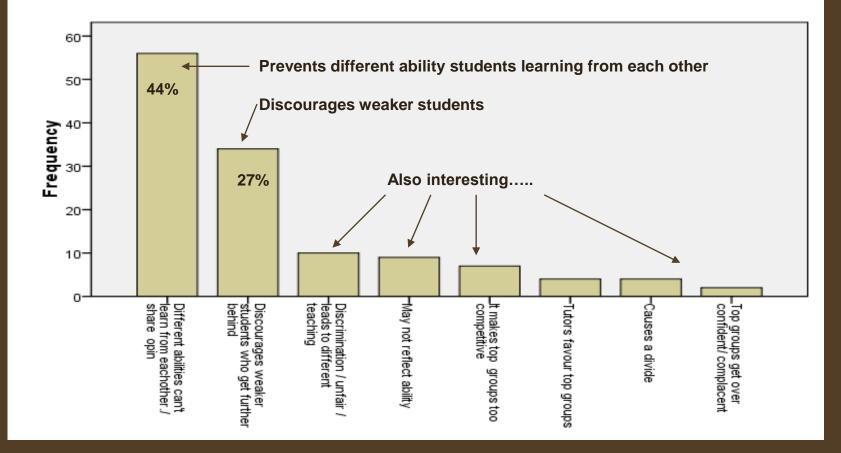
Comments from the 46 who said 'yes' to streaming

Comments where the answer to the previous question was 'Yes'



Comments from the 139 who said 'no' to streaming

Comments where the answer to the previous question was 'No'



Some of the comments made about mixed ability groups....

It's better to mix up strong students and weak students as they help each other and performance sometimes changes. The strong might be weak in some areas and those considered weak strong in areas – Kaplan

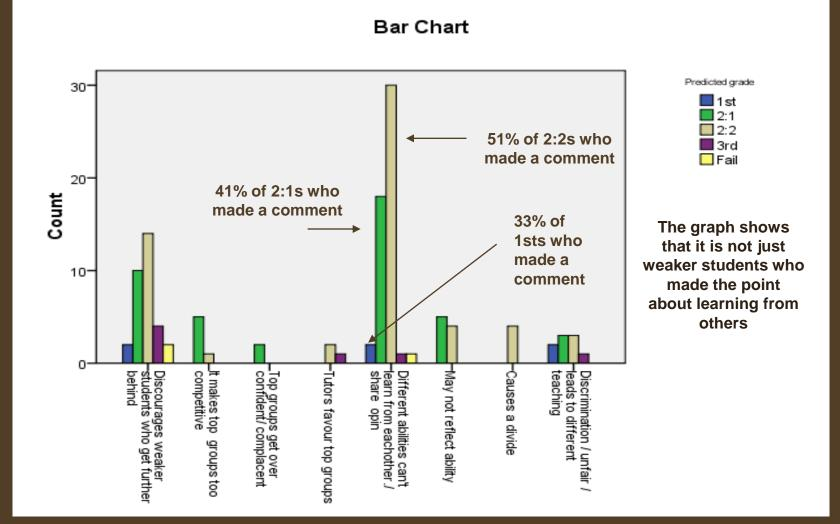
Students become motivated by students better than themselves- Nottingham

The mix helps bring different ideas together. I can explain things to others and sometimes they explain things to me- Kent

All students can learn from each other - Greenwich

Each student should have an equal chance. Tutors may not put as much emphasis on those students who get 40 in comparison with those who are obtaining first class- Greenwich

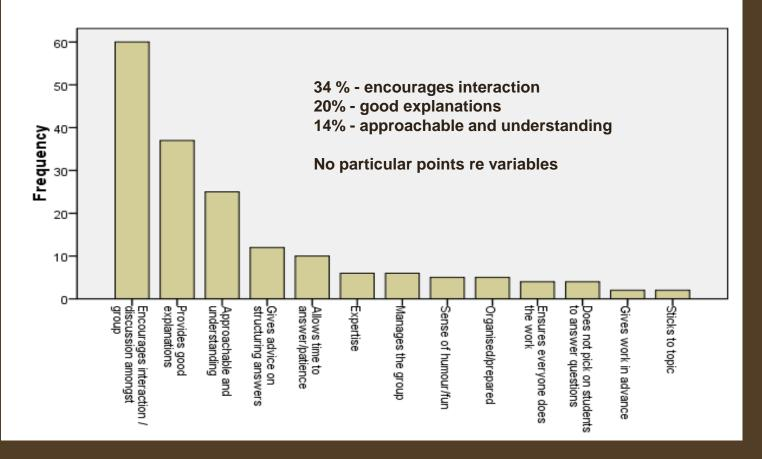
Who said streaming prevents learning from others...



Question 14 - assesses attributes of a good seminar tutor

(Open question- graph records most popular answers)

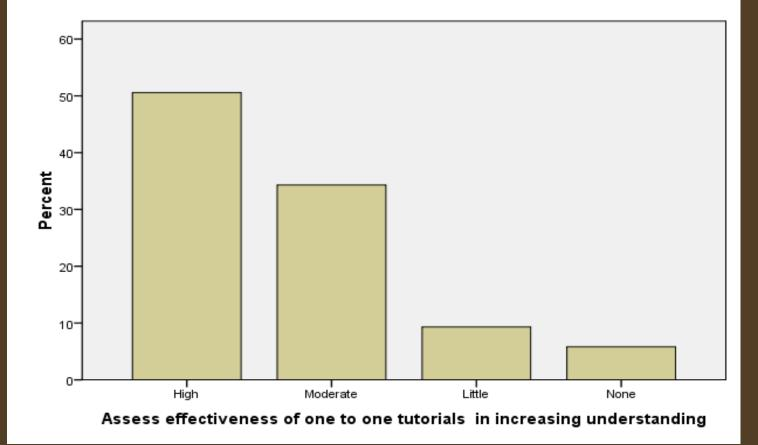
What attributes are essential in a good seminar tutor?

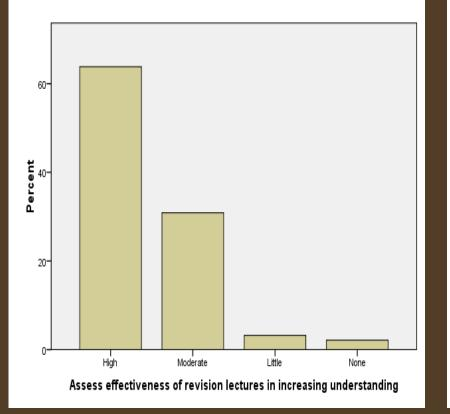


Other aspects of learning....

The following graphs relate to Q15

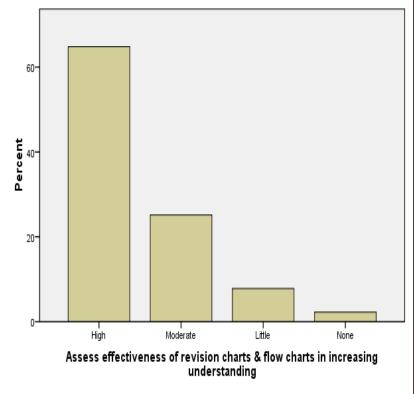


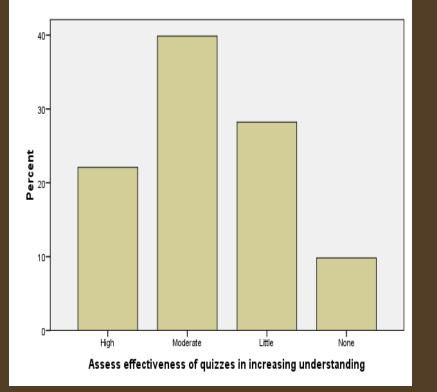




Assess effectiveness of revision lectures in increasing understanding

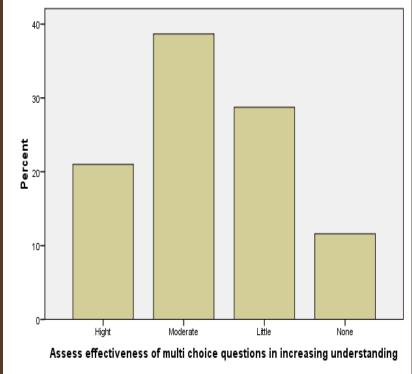
Assess effectiveness of revision charts & flow charts in increasing understanding

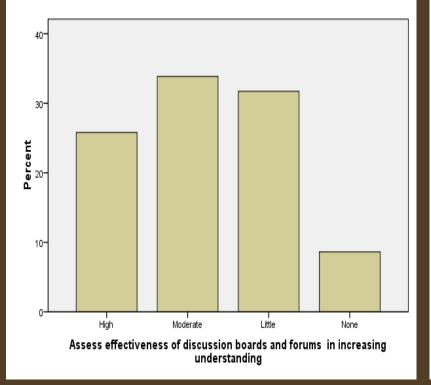




Assess effectiveness of quizzes in increasing understanding

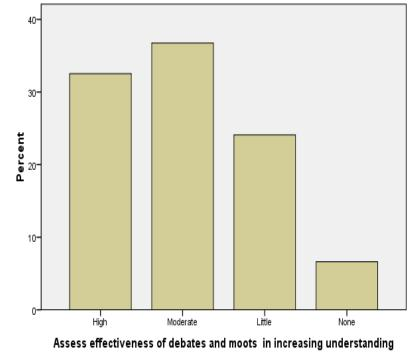
Assess effectiveness of multi choice questions in increasing understanding



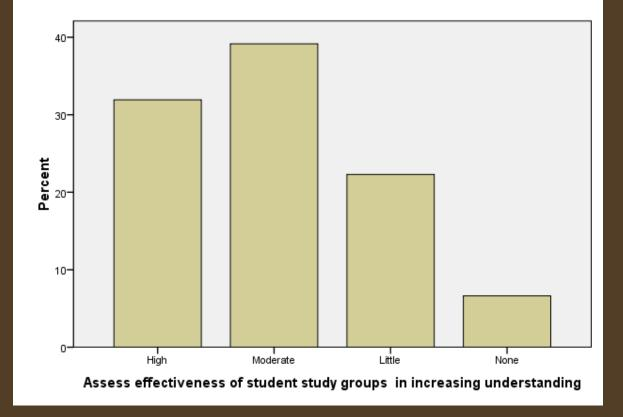


Assess effectiveness of discussion boards and forums in increasing understanding

Assess effectiveness of debates and moots in increasing understanding



Assess effectiveness of student study groups in increasing understanding



Attitude to types of research....

Q16 and 17 and 18 - assess types of research

(excluding newspapers)

57% find reading textbooks challenging/difficult although ...67% said they aid understanding

71% find cases difficult / challenging to read

56% find journals difficult to read

43% said they gained lots from their own independent reading, 41% said quite a lot

As was shown earlier...

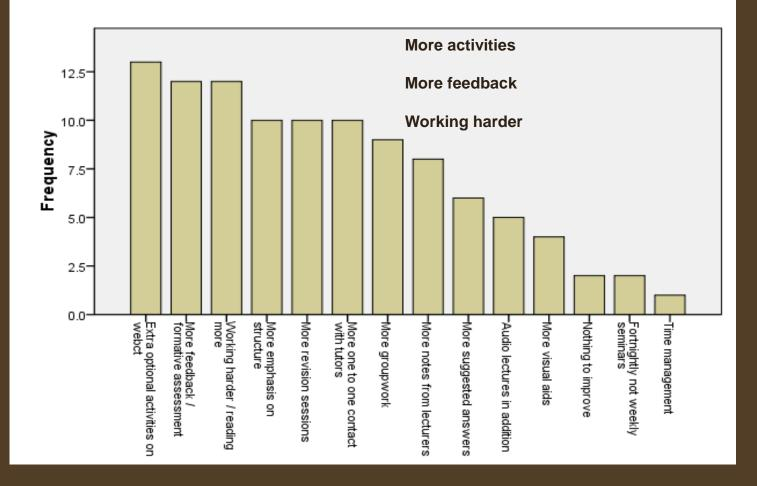
60% said they gained lots from lectures45% gained lots from seminars

14% said they gained lots from talking to friends

Other comments....

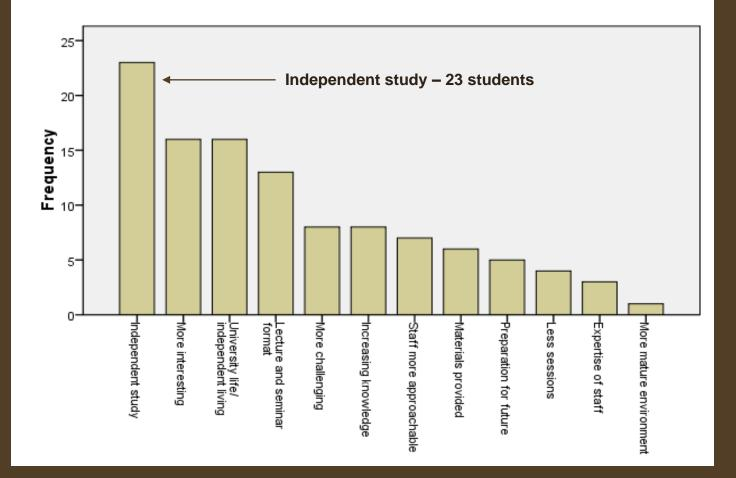
Question 19 - suggestions to enhance learning & understanding (Open question- graph records most popular answers)

Identify anything that would enhance your learning and knowledge



Question 20(a) – positive aspects of degree study compared with school (Open question- graph records most popular answers)

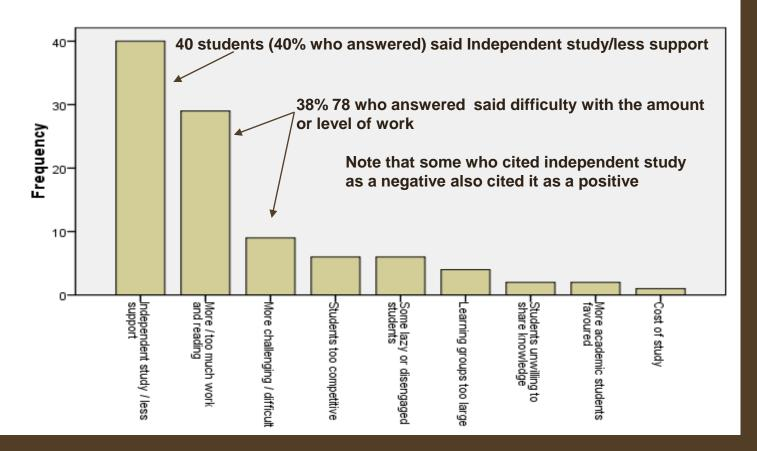




Question 20(b) - negative aspects of degree study compared with school

(Open question- graph records most popular answers)

Identify the most negative aspects of studying at degree level



What does the survey show?

(at least in relation to students at UoG)

- Many students find studying at degree level difficult :
 - 57% said reading textbooks is challenging
 - 78% who commented on negative aspects of degree study referred to difficulties with:
 - independent study
 - the level of effort required
 - the difficulty of the work

...this was 37% of the 209 students

- Bridging the gap :
 - Chasm between school & university level of difficulty
 - Chasm between school & university expectations re: learning

Problems increased by:

- school practices : draft coursework
- parental help
- reliance on internet & 'cutting and pasting'
- modern life : reading takes a 'back seat'
- Students appear to require a greater level of support then we might anticipate in order to gain confidence, learn effectively and embark on independent study

Conclusions - Lectures

- Students identify lectures as most important for enhancing learning. Lectures should be:
 - well paced
 - with enthusiastic delivery
 - plenty of realistic examples
 - humour is beneficial where appropriate
- Provision of detailed notes but with intermittent opportunities for students to write (e.g. blank boxes for cases) - satisfies those who prefer outline notes & maintains student attention
- Yr3 students to be given less detailed notes
- Introduction of visual aids where not used
- Interaction as much as possible students can 'switch off' where lecture is wholly formal....

....as students requested 'more breaks'

Q & A sessions in 'mini breaks' in order to allow interaction and give variety (possible use of PRS) – this would not affect formal part of lecture

Conclusions - Seminars

- Non streamed seminar groups do we underestimate how much students learn from each other, regardless of their ability? (extension work a possibility)
- Interactive seminars without allowing students to 'take over'
- Seminars to focus on problem Qs but with some essay Qs too
- Qs set as homework but occasional class work and group work (including the odd presentation)
- Requesting answers v volunteering answers? very different responses - probably a decision for the tutor based on the specific group
- Bullet point answers to be provided, with emphasis on structuring answers

Conclusions - other resources

- Multi choice tests, quizzes, discussion forums, debates & moots only have moderate impact
- Revision lectures and charts are highly favoured

Is this amount of support spoon-feeding/ wrong?

- Spoon-feeding?
 - The support does not involve draft reading of work
 - The support does not involve a 'correction service'
 - The support does not involve seminar questions and suggested answers that closely resemble exam and assignment questions
 - The support does not involve teaching just to the exam
 - The support does not include case lists for exams
 - The support does not exclude the requirement for independent research – it gives students a solid learning base to compliment their own independent learning

Thank you for your kind attention

C.A.Withey@gre.ac.uk