

Do Linden trees kill bees? Reviewing the causes of bee deaths on Silver Linden (Tilia tomentosa)

Journal:	Biology Letters
Manuscript ID	RSBL-2017-0484.R1
Article Type:	Review
Date Submitted by the Author:	31-Aug-2017
Complete List of Authors:	Koch, Hauke; Kew, Royal Botanic Gardens, Surrey, UK, Natural Capital and Plant Health Stevenson, Philip; Kew, Royal Botanic Gardens
Subject:	Biochemistry < BIOLOGY, Ecology < BIOLOGY
Categories:	Conservation Biology
Keywords:	Bumble bee, Ecotoxicology, urban ecology, pollinator decline



Do Linden trees kill bees? Reviewing the causes of bee deaths 1 on Silver Linden (Tilia tomentosa) 2 Hauke Koch^{1*}, Philip C Stevenson^{1,2} 3 1. Royal Botanic Gardens, Kew, Surrey, UK 4 5 2. Natural Resources Institute, University of Greenwich, Kent, UK 6 *corresponding author: H.Koch@kew.org 7 Abstract 8 9 For decades, linden trees (basswoods or lime trees), and particularly Silver Linden (Tilia tomentosa), 10 have been linked to mass bee deaths. This phenomenon is often attributed to the purported 11 occurrence of the carbohydrate mannose, which is toxic to bees, in Tilia nectar. In this review, 12 however, we conclude that from existing literature there is no experimental evidence for toxicity to 13 bees in linden nectar. Bee deaths on Tilia likely result from starvation, due to insufficient nectar 14 resources late in the tree's flowering period. We recommend ensuring sufficient alternative food 15 sources in cities during late summer to reduce bee deaths on Silver Linden. Silver Linden metabolites 16 such as floral volatiles, pollen chemistry, and nectar secondary compounds remain unexplored, 17 including their toxic or behavioural effects on bees. Some evidence including the presence of caffeine 18 in linden nectar suggests linden trees may chemically deceive foraging bees to make sub-optimal 19 foraging decisions, in some cases leading to their starvation. 20 21

22 Keywords: Bumblebee, ecotoxicology, pollinator decline, urban ecology

23

24 Introduction

25 Pollinators face increasing pressure from anthropogenic environmental impacts including land use 26 intensification, climate change, and pesticides [1]. Concurrently, agricultural and urban environments 27 can support abundant and species-rich pollinator communities if suitable floral resources are available 28 [2-4]. Accurate knowledge about how plant species benefit or harm pollinators is therefore of central 29 importance for creating pollinator-friendly environments. For example, non-native plants interact with 30 native pollinators and the whole ecosystem, with direct or indirect effects that benefit or hinder 31 pollinators and ecosystem services they provide [5]. Non-native plant species can have negative 32 consequences for local non-adapted pollinators where toxins occur in nectar, as shown for the 33 invasive Rhododendron ponticum in the British Isles [6].

34

35 Linden or lime trees (Tilia sp., Malvaceae) have at times been regarded as either beneficial food 36 sources, or deadly traps for bees. In antiquity, linden trees were regarded as bountiful food plants for 37 honeybees [7]. Linden trees have been planted in Europe to support honeybees since medieval times [8] and are productive nectar sources [3,9]. Conversely, since at least the 16th century, other 38 39 authors have suggested linden can harm bees [10,11]. The potential dual nature of linden is most 40 apparent by reoccurring mass deaths on flowering linden trees with sometimes thousands of dead 41 bees (Table 1). Silver Linden (Tilia tomentosa Moench) are most often associated with bee deaths 42 and have been asserted in numerous accounts to produce toxic nectar [12-19].

43

44 Silver Linden (Fig. 1) originates from South-Eastern Europe, but is planted widely outside its native 45 range across Europe and North America [8,12]. Linden are among the most common urban trees 46 throughout Europe and North America [20], and so have the greatest potential to affect urban 47 pollinators. Their high drought and pest tolerance qualifies Silver Linden as excellent urban trees 48 [21,22]. Given the importance of urban habitats and trees for pollinator populations [2,3], it is 49 necessary to review whether linden trees have detrimental effects on bees, and how these may arise. 50 Dead bees under flowering linden have been reported from the UK [12], Switzerland [23], Germany 51 [13,24-26], Norway [27], Poland [17], Austria [28,29] and the USA [19,30] (Table 1). The Crimean 52 Linden (Tilia x euchlora), a putative hybrid between T. cordata and T. dasystyla [8], is also associated

53 with bee deaths (Table 1). Small-leaved Linden (Tilia cordata), Large-leaved Linden (Tilia

54 *platyphyllos*), and their hybrid Common Linden (*Tilia* x *europaea*) are generally not linked to this

55 phenomenon, with the exception of a recent bumblebee kill under *T. cordata* in Oregon (USA) (Table

56 1).

57 Bumblebees are most affected, accounting for over 75% of dead bees [13,31] (Table 1). Short-

58 tongued bumblebee species like Bombus terrestris dominate (Table 1; Fig. 1). Fewer honeybees

59 (Apis mellifera) die, even though they forage as abundantly on the tree as bumblebees [17,26].

60 While dead bees under *T. tomentosa* and other linden trees are still recorded in many countries,

61 uncertainty and confusion prevails over the causes. Here, we categorize and assess the published

62 explanations under 5 hypotheses, examine their plausibility considering existing research, and identify

63 key research gaps (see Table 2).

64

65 **1. Toxic** *Tilia* **metabolites**

66 A widely held belief and historic explanation of bee deaths under Tilia is that components in nectar 67 poison bees, first suggested by Elwes & Henry [12]. Geissler & Steche [32] and Madel [13] proposed 68 that the presence of the monosaccharide mannose (Fig. 1) in T. tomentosa nectar was responsible, 69 after von Frisch [33] and Staudenmayer [34] had discovered toxicity of mannose to honeybees and 70 bumblebees. This toxic effect results from a metabolic disease, in which an intermediate product, 71 mannose 6-phosphate, accumulates and adenosine triphosphate is depleted, resulting in paralysis 72 and death [35]. However, Madel's assertion [13] that this explained T. tomentosa toxicity was 73 supported by scant detail about the detection of mannose beyond stating that he had conducted 74 preliminary paper-chromatographic investigations. Biological evidence was limited to a feeding trial 75 with 8 bumblebees caged with 7 T. tomentosa flowers without control [13]. All bumblebees tested died 76 within 12 hours, leading Madel to conclude T. tomentosa nectar was toxic. However, Baal et al. [31] 77 showed nectar of 7 flowers was inadequate for 8 caged bumblebees, meeting less than 2% of their 78 energetic demand, and suggested starvation explained Madel's results [31]. Geissler & Steche [32] 79 analysed sugars with paper chromatography and did not detect mannose in linden (*T. platyphyllos*) 80 nectar. A hydrolyzed linden nectar sample revealed a sugar bound as a glycoside that was tentatively

81 identified as mannose based on relative retention time, but was not clearly distinguishable from 82 galactose. Via a colorimetric test, Geissler & Steche [32] also detected a sugar in dead bees collected 83 under linden they concluded to be galactose or mannose. Notably, Geissler & Steche [32] pointed out 84 their identifications were tentative, as they could not isolate sufficient sugar quantities for more refined 85 analytical procedures. Subsequent chemical analyses, described below, discount these earlier 86 proposed identifications. Despite this, Crane [14] later popularized the idea that mannose was 87 responsible, erroneously presenting the riddle of bee deaths on linden as solved (Fig. 2). 88 Baal et al. [31] and Krasenbrink et al. [36] re-examined the nectar sugar chemistry of T. tomentosa 89 and other Tilia species using gas chromatography of derivatised sugars, following standard methods 90 by Sweely et al. [37]. Chromatograms published in Baal et al. [31] and Krasenbrink et al. [36] 91 demonstrate their methods distinguished mannose from other nectar sugars. Glucose, fructose, 92 sucrose, and mannose were furthermore enzymatically quantified [31]. These analyses showed 93 unequivocally that mannose was absent in nectar of T. tomentosa (n = 36 trees), T. platyphyllos (n = 94 20), T. cordata (n = 12) and T. x euchlora (n = 14). Only the non-toxic sugars sucrose, glucose, and 95 fructose were detected. Since mannose might be produced as a nectar metabolite by bees [32], Baal 96 et al. [31] analyzed guts, abdomina and heads/thoraxes of 80 dying bumblebees from flowering T. 97 tomentosa and T. x euchlora, but recorded no mannose in the bumblebees. Finally, Baal et al. [31] 98 fed T. tomentosa nectar to 30 caged B. terrestris, and again mannose was absent from guts and 99 haemolymph. Bumblebees fed on T. tomentosa nectar for 5 days showed no adverse effects. Baal et 100 al. [31] thus disproved the hypothesis of mannose poisoning by T. tomentosa. Nevertheless, non-101 nutritive sugars in *Tilia* nectar, including sugar moieties in glycosides (see [32]), deserve further study. 102 We suggest carbohydrate chemistry of linden nectar and pollen will become clearer through more 103 accurate and sensitive methods including nuclear magnetic resonance spectroscopy. 104 Despite the lack of evidence, the received wisdom of mannose poisoning by T. tomentosa nectar 105 continues to prevail as fact in much scientific and technical literature (Fig. 2), including reviews 106 [14,18,38-44], original research papers [17,45,46], horticultural and botanical guides [15,16], pest 107 control [47], and governmental advisories [48]. 108 The non-sugar chemistry of *T. tomentosa* nectar and pollen remains largely unstudied. Naef et al. [49]

and Frérot et al. [50] described the volatile nectar constituents from the related T. cordata and found

110 secondary compounds including terpenoids, flavonoids, and a novel cyclohexa-1,3-diene-1-carboxylic 111 acid and its β -gentiobiosyl ester. The disaccharide gentiobiose occurs in crops of honeybees foraging 112 on T. tomentosa [51], and in linden honey [52]. Gentiobiose is most likely the product of enzymatic 113 cleavage of the β -gentiobiosyl moiety of the above-mentioned glycoside in *Tilia* nectar [50]. Effects of 114 gentiobiose on bees are unknown, but the feeding trials by Baal et al. [31] (see above) suggest no 115 adverse effects should be expected. 116 Bumblebees collect pollen on linden [53] (Fig. 1), but the importance of T. tomentosa pollen remains 117 unknown. Melville [54] observed that only bumblebees and not honeybees collected pollen from T. 118 tomentosa, and speculated a toxic compound in the pollen could explain why the majority of dying 119 bees are bumblebees. However, no published pollen chemistry analysis beyond amino acids and 120 sterols in Somme et al. [3] exists. It remains unknown if foraging bees directly consume Tilia pollen on 121 the tree, or rather carry pollen back externally to the nest as larval food. 122 We conclude the available evidence shows mannose does not occur in Tilia nectar and therefore 123 cannot explain mass bee deaths on Tilia. There is no convincing experimental evidence for toxicity of 124 T. tomentosa nectar or pollen to bees. However, the exposure of bees foraging on T. tomentosa 125 flowers to toxic compounds other than mannose cannot be completely excluded, given the incomplete 126 knowledge of *Tilia* pollen and nectar metabolites, and the limited experimental tests of *T. tomentosa* 127 forage on bumblebee individual or colony health. Plant metabolites in T. tomentosa nectar and pollen 128 therefore need to be analyzed further, and their potentially lethal or sub-lethal effects on bees should 129 be tested experimentally.

130

131 **2. Insecticides**

Whereas *T. tomentosa* does not poison bees, insecticide application to the tree can. *Tilia* trees are occasionally treated with insecticides against aphids. Several instances of bumblebee deaths under *T. cordata* have recently occurred in Oregon, USA. In one outstanding case, over 50,000 bumblebees died under *T. cordata* trees in Wilsonville, Oregon [19]. Due to the widespread misconception about the presence of toxic sugars in linden nectar (see above), some sources erroneously suggested naturally occurring nectar toxins causing these bee kills (e.g. [47]). The Oregon Department of Agriculture judged the neonicotinoid dinotefuran (Fig. 1), that had been applied to the trees prior to
the event, as the cause [48]. Neonicotinoids are potent neurotoxins for honeybees and bumblebees
[55]. Even when applied outside the flowering period, neonicotinoids can persist in plant tissues and

subsequently occur at concentrations detrimental to bees in pollen and nectar [55]. The neonicotinoid

142 use on flowering trees like *Tilia* spp. should therefore be prohibited.

143 Bee deaths under linden trees predate the introduction of neonicotinoid insecticides in the 1990s

144 [12,13,24]. Neonicotinoids therefore cannot explain this phenomenon more broadly, but can account

145 for isolated recent cases. The widespread confusion over the erroneously presumed presence of toxic

146 mannose in *Tilia* nectar (see above) could however misguide policy makers and pest control

147 professionals (e.g. [47,48]).

148

3. Death by natural causes: Predators and old age

150 T. tomentosa flowers later than other linden species, between mid-July and early August for Europe 151 [25,26,54]. Large trees can accommodate thousands of foraging bees [26]. Many bumblebee species 152 approach the end of their colony cycle at this point in the season. The high bee population on a mass 153 flowering tree like T. tomentosa may see significant numbers of older bumblebees dying of natural 154 causes, giving an impression of toxicity. However, Mühlen et al. [25] classified only 6% of 4116 dead 155 bumblebees collected under T. tomentosa as old, based on characters like loss of pile and wing wear. 156 The vast majority of dead individuals consisted of younger age classes, including young bumblebee 157 queens. These findings led Mühlen et al. [25] to discount old age as major cause of bee deaths.

Predators including great tits and wasps attack bees on flowering linden trees [25]. Mühlen *et al.* [25] found 76.1% of 10984 dead bees from *T. tomentosa* had damage indicating predator feeding. Mühlen *et al.* [25] found high variability between trees and seasons for predator damage, with some trees having high death counts but few signs of predation. This suggested predators mostly attacked dying or dead bees, and predation was only a secondary factor.

In conclusion, natural deaths due to old age or predators account for some of the observed bee
 deaths, but appear insufficient to fully explain the many thousands of deaths recorded by Mühlen *et al.* [25] and others.

166

167 **4. Starvation**

The late flowering period of *T. tomentosa* can coincide with a scarcity of nectar resources in the wider landscape [31]. After the often more abundant linden species *T. platyphyllos*, *T. x europaea* and *T. cordata* (generally not linked to bee deaths) have stopped flowering, bees concentrate foraging on the rarer *T. tomentosa* due to missing alternative nectar sources. The large honeybee and bumblebee populations at the flowering time of *T. tomentosa* then face intense competition for remaining nectar [31].

174 In a detailed temporal study of nectar production, foraging bee species, and dead bees covering the 175 flowering period of *T. tomentosa*, Illies [26] observed an increase of dead bumblebees towards the 176 end of the flowering period. During this time, flowers secrete less nectar, but bumblebees continue 177 visiting [26,56]. This drop in available nectar may lead to large scale starvation [56]. Similarly, Surholt 178 & Baal [57] monitored foragers of a B. terrestris colony close to a T. tomentosa tree throughout its 179 eleven day flowering period, and found that, coinciding with the cessation of nectar production by the 180 tree at day eight, bumblebee foragers returned from foraging trips without collected nectar. 181 Individually marked workers from the colony were at this point found dead or dying beneath the tree, 182 and the colony died of starvation [57]. Support for the "starvation hypothesis" also comes from the 183 analysis of sugar reserves in bumblebees' bodies [31]. Foragers dying under T. tomentosa had less 184 than a third of the energy reserves left compared to foragers on T. cordata or T. platyphyllos [31]. 185 Surholt *et al.* [58] reported that paralyzed bumblebees under *T. tomentosa* recover when provided 186 with T. tomentosa nectar. Bumblebees feeding on this nectar recovered fully after 30-40 minutes [58]. 187 Honeybees may be better able to deal with late summer nectar shortage because of available honey 188 stores in the colony, possibly explaining fewer dead honeybees under T. tomentosa compared to 189 bumblebees [26]. 190 Baal et al. [31], Surholt & Baal [57] and Illies [26] thus presented a compelling case for the bee mass 191 deaths on *T. tomentosa* resulting from starvation, and considering current evidence this seems the

192 most likely explanation. However, why this happens is still unknown. The best management decision

to avert dead bees under *Tilia* should be to increase late season floral resources in urban

194 environments. This would reduce competition between honeybees and bumblebees. In contrast,

felling of *T. tomentosa* would be counterproductive by further reducing available nectar resources and
leading to increased bee losses [26]. Linden including Silver Linden are valuable nectar sources for

197 bees [3,9].

198 Doubts remain, however, whether simple starvation due to insufficient alternative food sources

199 completely explains the phenomenon. Zucchi [59] suggested bee deaths occur under T. tomentosa in

areas with alternative flowering forage plants based on observations in a flower rich park in

201 Osnabrück and observations by Breinl [60] in a Botanical Garden in Gera (both in Germany).

Similarly, we observed 403 dead bumblebees over the flowering period of a single *T. tomentosa* tree

at Royal Botanic Gardens, Kew (Richmond, UK) in July 2016, when many other nectar providing

204 plants were still flowering in the surrounding garden (Table 1; Fig. 1).

205 Bees have been shown to adopt an ideal free distribution across resources [61,62]. This would

suggest that if bees are starving on *T. tomentosa*, they should be starving to an equal extent on other

flowering plants simultaneously. Bee deaths on *T. tomentosa* would thus only be a "canary in a coal

208 mine", highlighting a general lack of nectar resources in a particular area. To test the "starvation

209 hypothesis", bumble bee mortality on *T. tomentosa* and surrounding flowering plants should be

210 compared, and bumble bee colonies foraging in comparable landscapes with and without *T*.

211 tomentosa should be monitored for their food intake and starvation. If bumble bee deaths on T.

212 tomentosa are due to simple starvation, similar levels should be observed on T. tomentosa and other

213 plants, or in colonies foraging in comparable landscapes with or without *T. tomentosa*. If, however,

elevated rates of individual or colony mortality are observed in the presence of *T. tomentosa*,

215 starvation alone cannot account for the observed phenomenon, and alternative hypotheses outlined in

this review need to be considered.

217

5. Chemical deception

219 Plants can chemically manipulate pollinator behaviour against the pollinators' best interests, to

220 optimize pollination services at minimal cost. Bee orchids (Ophrys spp.) offer bees no nectar reward,

221 but instead mimic female bee sex pheromones to trick corresponding male bees into visiting and

transferring pollen [63]. Other plant species may still offer nectar rewards, but chemically induce

pollinators to over-value these rewards and visit with greater frequency than would be optimal forpollinators [64].

225 Despite the continued interest in the bee deaths on T. tomentosa, the floral chemistry including 226 nectar, pollen and floral volatiles remains understudied. Bumblebees, and to a lesser extent 227 honeybees, are attracted to linden even at the end of the flowering period, when little nectar is 228 produced [56]. The potent scent of T. tomentosa has long been noted [12]. Illies [26] speculated T. 229 tomentosa scent may mimic unknown bumblebee pheromones, causing bees to visit without receiving 230 nectar rewards and thus act as a "scent trap". Returning bumblebee (B. terrestris) foragers emit three 231 pheromones within the colonies that recruit idle workers to start foraging: eucalyptol, farnesol and 232 ocimene [65]. All three compounds occur in flower volatiles or nectar of Tilia species [49,66,67]. 233 Exposure to these volatiles either on the tree or in the colony through returning foragers with Tilia 234 scent could exploit the bumblebees' sensory bias and increase foraging intensity even at times of low 235 nectar production. However, all three volatiles are common amongst European flowering plants [68]. 236 This suggests that, while the volatiles could have been selected in plants to act as innate stimuli 237 attracting foraging bumblebees, any behavioural effects would not necessarily be unique to *Tilia*. The 238 specific volatiles emitted by *T. tomentosa* flowers should be investigated and compared to species of 239 Tilia that are not associated with bee deaths. Their effects on bumblebee foraging behavior and 240 persistence to return to empty flowers should furthermore be tested experimentally with artificial 241 flowers.

Intriguingly, Naef et al. [49] reported caffeine (Fig. 1) in T. cordata nectar, and Mathon et al. [69] 242 243 detected caffeine in *Tilia* sp. flower tea. Additional studies should verify if, and at what concentrations 244 foraging bees are exposed to caffeine or related alkaloids across different *Tilia* species. We propose 245 that recent experimental studies investigating the effect of caffeine on bees could help explain the 246 mystery behind bee deaths. Wright et al. [70] demonstrated caffeine enhances odour memory 247 associated with food rewards in honeybees, predicting this induced greater floral fidelity. This was 248 later demonstrated in free-flying honeybees by Couvillon et al. [64] who showed caffeine-laced sugar 249 water increased foraging intensity and recruitment behaviour. Notably, caffeine increased persistence 250 of honeybee foragers to return to previously rewarding but subsequently empty feeders, and 251 increased site specificity, i.e., reducing searching behaviour for other food rewards around the 252 caffeine-laced feeder. Caffeine may allow plants to reduce their nectar investments by misleading

bees into making sub-optimal foraging decisions, depleting honey stores despite increased foraging
activity [64]. Thomson *et al.* [71] demonstrated nectar caffeine also affects bumblebee foraging
behaviour, with ecologically relevant caffeine levels (10⁻⁵ M) leading to increased deposition of a
pollen substitute on artificial flowers.
Given sub-optimal honeybee foraging under the influence of caffeine [64], could *T. tomentosa*

258 similarly manipulate bumblebees to visit after cessation of nectar secretion, until they starve?

259 Certainly, caffeine exposure of bees foraging on *Tilia*, and its resulting effects should be investigated.

260 Studying *T. tomentosa* volatiles and their effects on bees, alongside interactive effects with caffeine

on scent-reward association learning [70] using artificial flowers [cf. 71], could help bring two of the

262 more plausible explanations together to understand this extraordinary natural phenomenon.

263

264 **6. Interactive effects**

265 The interaction of stressors such as pesticides and nutritional deficits is more damaging to pollinators 266 than each stressor in isolation [1]. Similarly, interactions of factors in the preceding five hypotheses 267 could increase bee mortality on T. tomentosa. For example, if compounds in T. tomentosa paralyze 268 bees, they would be more vulnerable to predation. Nutritionally stressed bees may be more 269 susceptible to effects of toxic metabolites in nectar or pollen. T. tomentosa metabolites could interact 270 with insecticides causing additive or synergistic toxic effects. Chemical deception of T. tomentosa 271 may be more effective if fewer alternative flowering resources are available in the contiguous 272 landscape. These interactive effects should be considered and tested experimentally.

273

274 Conclusion

There is no convincing evidence for direct toxicity of *T. tomentosa* nectar or pollen to bees. Mannose does not occur in *T. tomentosa* nectar, and the hypothesis of mannose poisoning by foraging bees on this tree has been refuted. In isolated cases, neonicotinoid treatment against aphids can explain some mass bee death events, and insecticide treatment of *Tilia* trees should be prohibited. In general, starvation of bees due to insufficient nectar availability is the most likely cause of bee deaths on *T*.

280 tomentosa. Yet, as the event occurs in the presence of alternative food sources in gardens, starvation 281 alone may not explain the deaths. Starvation rates of individual bees and bee colonies in landscapes 282 with and without T. tomentosa trees associated with bee deaths should be investigated. Ensuring 283 alternative floral resources in late summer during T. tomentosa flowering could be the best way of 284 avoiding associated bee deaths. T. tomentosa flower chemistry (including nectar, pollen and volatiles) 285 remains incompletely known, and should be analysed and experimentally tested for bumble bee 286 toxicity. Further research should determine if T. tomentosa can chemically manipulate bee foraging 287 behaviour. A combination of caffeine and Tilia volatiles could lead to sub-optimal foraging in bees, in 288 some cases leading ultimately to starvation.

289

Author contributions 290

291 HK drafted the manuscript. HK and PCS revised the manuscript, gave their final approval, and are L. PL

292 accountable for its content.

293

Competing interests 294

295 We have no competing interests.

296

Funding 297

- 298 This work was funded by a Peter Sowerby Foundation grant to PCS with the Ann Sowerby Fellowship
- 299 in Pollinator Health to HK.

300

References 301

- 302 1. Vanbergen AJ, et al. 2013 Threats to an ecosystem service: pressures on pollinators. Front.
- 303 Ecol. Environ. 11: 251-259. doi: 10.1890/120126

304	2. Baldock KC, et al. 2015 Where is the UK's pollinator biodiversity? The importance of urban
305	areas for flower-visiting insects. Proc. R. Soc. B 282: 20142849. doi: 10.1098/rspb.2014.2849
306	3. Somme L, Moquet L, Quinet M, Vanderplanck M, Michez D, Lognay G, Jacquemart AL. 2016
307	Food in a row: urban trees offer valuable floral resources to pollinating insects. Urban
308	<i>Ecosyst.</i> 19 : 1149-1161. doi: 10.1007/s11252-016-0555-z
309	4. Carvell C, Bourke AF, Dreier S, Freeman SN, Hulmes S, Jordan WC, Redhead JW, Sumner S,
310	Wang J, Heard MS. 2017. Bumblebee family lineage survival is enhanced in high-quality
311	landscapes. Nature 543: 547-549. doi: 10.1038/nature21709
312	5. Stout JC, Tiedeken EJ. 2017 Direct interactions between invasive plants and native pollinators:
313	evidence, impacts and approaches. Funct. Ecol. 31 : 38-46. doi: 10.1111/1365-2435.12751
314	6. Tiedeken EJ, Egan PA, Stevenson PC, Wright GA, Brown MJF, Power EF, Farrell I, Matthews
315	SM, Stout JC. 2016. Nectar chemistry modulates the impact of an invasive plant on native
316	pollinators. <i>Funct. Ecol.</i> 30 : 885-893. doi: 10.1111/1365-2435.12588
317	7. Columella LJM. 1st century AD. De Re Rustica. Translated by E. S. Forster, Edward H.
318	Heffner. Loeb Classical Library 407. Harvard University Press, Cambridge, MA, USA.
319	8. Pigott D. 2012 Lime-trees and basswoods: a biological monograph of the genus <i>Tilia</i> .
320	Cambridge University Press, UK.
321	9. Beutler R, Wahl O. 1936 Über das Honigen der Linde in Deutschland. J. Comp. Physiol. A 23:
322	301-331. doi: 10.1007/BF00338202
323	10. Bock H. 1551 Kreüter Buch. Wendel Rihel, Strassburg.
324	11. Munting A. 1696 Naauwkeurige beschryving der aardgewassen. Pieter van der Aa & François
325	Halma, Leiden & Utrecht, Netherlands.
326	12. Elwes HJ, Henry A. 1913 The trees of Great Britain & Ireland. Privately printed, Edinburgh,
327	UK.
328	13. Madel G. 1977 Vergiftungen von Hummeln durch den Nektar der Silberlinde Tilia tomentosa
329	Moench, Bonn. Zool. Beitr. 1/2: 149-154.
330	14. Crane E. 1977 On the scientific front: Dead bees under lime trees. Bee World, 58: 129-130.
331	doi: 10.1080/0005772X.1977.11097662
332	15. Hillier J, Coombes A. 2002 The Hillier manual of trees & shrubs. Newton Abbot: David &
333	Charles, Devon, UK.

334	16. Johnson O, More D. 2006 Collins Tree Guide. Harper Collins Publishers, UK.
335	17. Pawlikowski T. 2010 Pollination activity of bees (Apoidea: Apiformes) visiting the flowers of
336	Tilia cordata Mill. and Tilia tomentosa Moench in an urban environment. J. Apic. Sci. 54: 73-
337	79.
338	18. Johnson RM. 2015 Honey bee toxicology. Annu. Rev. Entomol. 60: 415-434.
339	19. Hopwood J, Code A, Vaughan M, Biddinger D, Shepherd M, Black SH, Mader E, Mazzacano
340	C. 2016 How Neonicotinoids can kill bees. 2 nd Edition. The Xerces Society for Invertebrate
341	Conservation, Portland, OR, USA.
342	20. Grote R, et al. 2016 Functional traits of urban trees: air pollution mitigation potential. Front.
343	Ecol. Environ. 14: 543-550. doi: 10.1002/fee.1426
344	21. Raupp MJ, Cumming AB, Raupp EC. 2006 Street tree diversity in eastern North America and
345	its potential for tree loss to exotic borers. Arboric. Urban For. 32: 297-304.
346	22. Roloff A, Korn S, Gillner S. 2009 The climate-species-matrix to select tree species for urban
347	habitats considering climate change. Urban For. Urban Greening 8: 295-308. doi:
348	10.1016/j.ufug.2009.08.002
349	23. Maurizio A. 1943 Bienenschäden während der Lindentracht. Schweiz. Bienen Ztg. 66: 376-
350	380.
351	24. Donath H. 1989 Vergiftung von Insekten durch den Blütenbesuch an fremdländischen
352	Lindenarten in der DDR. <i>Entomol. Nachr. Ber.</i> 33: 111-116.
353	25. Mühlen W, Riedel V, Baal T, Surholt B. 1994 Insektensterben unter blühenden Linden. Nat.
354	Landsch. 69 : 95-100.
355	26. Illies I. 2005 Verhaltensbiologische Untersuchungen zur Trachtnutzung und zum
356	Sammelverhalten von Bienen (Hymenoptera, Apoidea) (PhD dissertation). Ruhr-University
357	Bochum, Germany.
358	27. Løken A. 1991 Planter som forgifter humler og bier. Insekt-Nytt 16: 17-19.
359	28. Pfitzner G. 1978 Auffallendes Hummel- und Bienensterben in einer Lindenallee! Apollo 53/54:
360	8-9.
361	29. Schedl W. 2015 Stechimmen II im Botanischen Garten Innsbruck (Tirol, Östereich):
362	Artengarnitur, Blütenbesuch, Phänologie (Insecta: Hymenoptera). Linzer Biol. Beitr. 47: 939-
363	954.

- 364 30. Rao S, Poinar G, Henley D. 2017 A scientific note on rare parasitism of the bumble bee 365 pollinator, Bombus impatiens, by a mermithid nematode, Pheromermis sp. (Nematoda: 366 Mermithidae). Apidologie 48: 75. doi: 10.1007/s13592-016-0451-9 367 31. Baal T, Denker B, Mühlen W, Surholt B. 1994 Die Ursachen des Massensterbens von 368 Hummeln unter spätblühenden Linden. Nat. Landsch. 69: 412-418. 369 32. Geissler G, Steche W. 1962 Natürliche Trachten als Ursache für Vergiftungserscheinungen 370 bei Bienen und Hummeln. Z. Bienenforsch. 6: 77-92. 371 33. von Frisch K. 1928. Versuche über den Geschmackssinn der Bienen. 372 Naturwissenschaften 16: 307-315. doi: 10.1007/BF01501569 373 Staudenmayer T. 1939 Die Giftigkeit der Mannose f
 ür Bienen und andere Insekten. J. Comp. 374 Physiol. A Neuroethol. Sens. Neural. Behav. Physiol. 26: 644-668. doi: 10.1007/BF00341096 375 35. Sols A, Cadenas E, Alvarado F. 1960 Enzymatic basis of mannose toxicity in honey bees. 376 Science 131: 297-298. doi: 10.1126/science.131.3396.297 377 36. Krasenbrink A, Popp M, Denker B. 1994 Nektarzusammensetzung von Tilia tomentosa 378 (Moench) und anderen Lindenarten/-hybriden. Z. Ökol. Nat. schutz 3: 237-242. 379 37. Sweeley CC, Bentley R, Makita M, Wells WW. 1963 Gas-liquid chromatography of 380 trimethylsilyl derivatives of sugars and related substances. J. Am. Chem. Soc. 85: 2497-2507. 381 doi: 10.1021/ja00899a032 382 38. Vogel S. 1978 Floral ecology. In: Progress in Botany/Fortschritte der Botanik, Springer Berlin 383 Heidelberg, Germany. 384 39. Baker HG, Baker I. 1983 A brief historical review of the chemistry of floral nectar. In: The 385 Biology of Nectaries. Columbia University Press, New York, USA. 386 40. Harborne JB. 1993 Introduction to Ecological Biochemistry. Academic Press, London, UK. 387 41. T'ai HR, Cane JH. 2000 Pollen nutritional content and digestibility for animals. In: Pollen and 388 pollination, Springer Vienna, Austria. 389 42. Adler LS. 2000 The ecological significance of toxic nectar. Oikos 91: 409-20. doi: 390 10.1034/j.1600-0706.2000.910301.x 391 43. Nicolson SW, Thornburg RW. 2007 Nectar chemistry. In: Nectaries and nectar. Springer,
- 392 Netherlands.

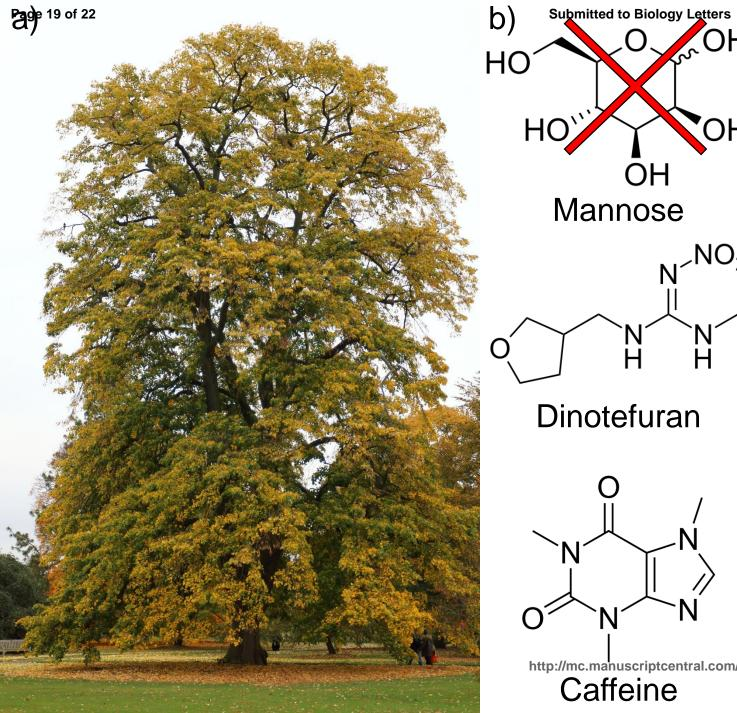
393	44. Abrol DP. 2012 Biochemical Basis of Plant-Pollination Interaction. In: Pollination Biology.
394	Springer, Netherlands.
395	45. London-Shafir I, Shafir S, Eisikowitch D. 2003 Amygdalin in almond nectar and pollen-facts
396	and possible roles. <i>Plant Syst. Evol.</i> 19 : 87-95. doi: 10.1007/s00606-003-0272-y
397	46. Martinson VG, Magoc T, Koch H, Salzberg SL, Moran NA. 2014 Genomic features of a
398	bumble bee symbiont reflect its host environment. Appl. Environ. Microbiol. 80: 3793-3803.
399	doi: 10.1128/AEM.00322-14
400	47. Conlon J. 2014 From Where I Sit: Notes from the AMCA Technical Advisor. Wing Beats 25:
401	40-42.
402	48. Brown K. 2015 Pesticide Advisory: Permanent Rule Prohibiting the Use of Dinotefuran,
403	Imidacloprid, Thiamethoxam, and Clothianidin on Linden Trees. Oregon Department of
404	Agriculture. Portland, OR.
405	https://www.oregon.gov/ODA/shared/Documents/Publications/PesticidesPARC/AdvisoryPerm
406	anentNeoNicRule.pdf.
407	49. Naef R, Jaquier A, Velluz A, Bachofen B. 2004 From the linden flower to linden honey-volatile
408	constituents of linden nectar, the extract of bee-stomach and ripe honey. Chem. Biodivers. 1:
409	1870-1879. doi: 10.1002/cbdv.200490143
410	50. Frérot E, Velluz A, Decorzant E, Naef R. 2006 From linden flower to linden honey. Part
411	2. Chem. Biodivers. 3: 94-100. doi: 10.1002/cbdv.200690012
412	51. Von der Ohe W, Pechhacker H, Von der Ohe K, Käferböck K. 1993 Chemismus und
413	Pollenrepräsentanz der Lindentracht. Apidologie 24: 478-479.
414	52. Gašić U, Šikoparija B, Tosti T, Trifković J, Milojković-Opsenica D, Natić M, Tešić Ž. 2014
415	Phytochemical fingerprints of lime honey collected in Serbia. J. AOAC Int. 97: 1259-1267. doi:
416	10.5740/jaoacint.SGEGasic.
417	53. Corbet SA, Unwin DM, Prŷs-Jones OE. 1979 Humidity, nectar and insect visits to flowers, with
418	special reference to Crataegus, Tilia and Echium. Ecol. Entomol. 4: 9-22. doi: 10.1111/j.1365-
419	2311.1979.tb00557.x
420	54. Melville R. 1949 The limes as amenity trees and bee pasturage. Kew Bulletin 4.2: 147-152.
421	doi: 10.2307/4113669

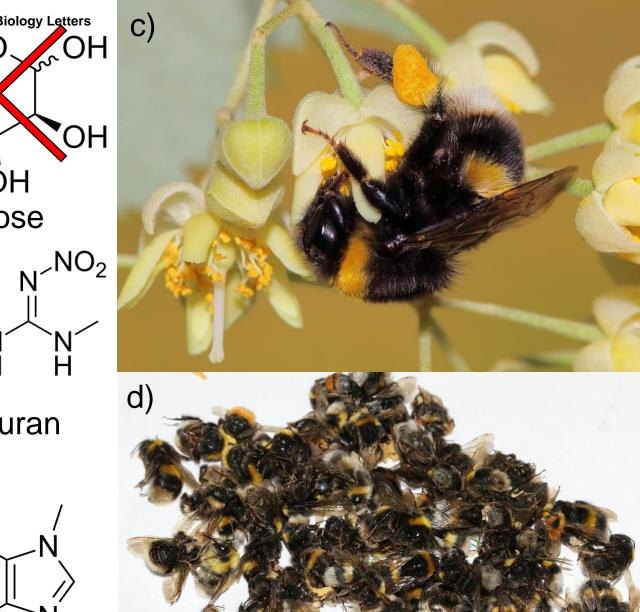
422	55. Goulson D. 2013 An overview of the environmental risks posed by neonicotinoid
423	insecticides. J. Appl. Ecol. 50: 977-987. doi: 10.1111/1365-2664.12111
424	56. Illies I, Mühlen W. 2007 The foraging behaviour of honeybees and bumblebees on late
425	blooming lime trees (Tilia spec) (Hymenoptera: Apidae). Entomol. Gen. 30: 155-165. doi:
426	10.1127/entom.gen/30/2007/155
427	57. Surholt B, Baal T. 1995 Die Bedeutung blühender Silberlinden für Insekten im Hochsommer.
428	Nat. Landsch. 70 : 252-258.
429	58. Surholt B, Denker B, Baal T, Mühlen W. 1992 Ist Silberlindennektar für Hummeln giftig? Ein
430	Video-Protokoll von Freilandexperimenten. Apidologie 23: 335-337.
431	59. Zucchi H. 1996 Ist die Silberlinde rehabilitiert? Zur Diskussion um das Hummelsterben an
432	spätblühenden Linden. <i>Nat. Landsch.</i> 71 : 47-50.
433	60. Breinl K. 1990 Zur Gefährdung blütenbesuchender Insekten durch Krimlinden und
434	Silberlinden: Untersuchungen in Gera. Veröff. Museen Gera, Naturwiss. R. 17: 74-81.
435	61. Dreisig H. 1995 Ideal free distributions of nectar foraging bumblebees. Oikos 72: 161-172. doi:
436	10.2307/3546218
437	62. Goulson D. 1999 Foraging strategies of insects for gathering nectar and pollen, and
438	implications for plant ecology and evolution. Perspect. Plant Ecol. Evol. Syst. 2: 185-209. doi:
439	10.1078/1433-8319-00070
440	
	63. Schiestl FP, Ayasse M, Paulus HF, Löfstedt C, Hansson BS, Ibarra F, Francke W. 1999
441	63. Schiestl FP, Ayasse M, Paulus HF, Löfstedt C, Hansson BS, Ibarra F, Francke W. 1999 Orchid pollination by sexual swindle. <i>Nature</i> 399 : 421-422. doi: 10.1038/20829
441	Orchid pollination by sexual swindle. Nature 399 : 421-422. doi: 10.1038/20829
441 442	Orchid pollination by sexual swindle. <i>Nature</i> 399 : 421-422. doi: 10.1038/20829 64. Couvillon MJ, Al Toufailia H, Butterfield TM, Schrell F, Ratnieks FLW, Schürch R. 2015
441 442 443	Orchid pollination by sexual swindle. <i>Nature</i> 399 : 421-422. doi: 10.1038/20829 64. Couvillon MJ, Al Toufailia H, Butterfield TM, Schrell F, Ratnieks FLW, Schürch R. 2015 Caffeinated forage tricks honeybees into increasing foraging and recruitment behaviors. <i>Curr.</i>
441 442 443 444	 Orchid pollination by sexual swindle. <i>Nature</i> 399: 421-422. doi: 10.1038/20829 64. Couvillon MJ, Al Toufailia H, Butterfield TM, Schrell F, Ratnieks FLW, Schürch R. 2015 Caffeinated forage tricks honeybees into increasing foraging and recruitment behaviors. <i>Curr. Biol.</i> 25: 2815-2818. doi: 10.1016/j.cub.2015.08.052
441 442 443 444 445	 Orchid pollination by sexual swindle. <i>Nature</i> 399: 421-422. doi: 10.1038/20829 64. Couvillon MJ, Al Toufailia H, Butterfield TM, Schrell F, Ratnieks FLW, Schürch R. 2015 Caffeinated forage tricks honeybees into increasing foraging and recruitment behaviors. <i>Curr.</i> <i>Biol.</i> 25: 2815-2818. doi: 10.1016/j.cub.2015.08.052 65. Granero A, Guerra Sanz J, Egea Gonzalez F, Vidal JLM, Dornhaus A, Ghani J, Serrano AR,
441 442 443 444 445 446	 Orchid pollination by sexual swindle. <i>Nature</i> 399: 421-422. doi: 10.1038/20829 64. Couvillon MJ, Al Toufailia H, Butterfield TM, Schrell F, Ratnieks FLW, Schürch R. 2015 Caffeinated forage tricks honeybees into increasing foraging and recruitment behaviors. <i>Curr.</i> <i>Biol.</i> 25: 2815-2818. doi: 10.1016/j.cub.2015.08.052 65. Granero A, Guerra Sanz J, Egea Gonzalez F, Vidal JLM, Dornhaus A, Ghani J, Serrano AR, Chittka L. 2005 Chemical compounds of the foraging recruitment pheromone in bumblebees.
441 442 443 444 445 446 447	 Orchid pollination by sexual swindle. <i>Nature</i> 399: 421-422. doi: 10.1038/20829 64. Couvillon MJ, Al Toufailia H, Butterfield TM, Schrell F, Ratnieks FLW, Schürch R. 2015 Caffeinated forage tricks honeybees into increasing foraging and recruitment behaviors. <i>Curr.</i> <i>Biol.</i> 25: 2815-2818. doi: 10.1016/j.cub.2015.08.052 65. Granero A, Guerra Sanz J, Egea Gonzalez F, Vidal JLM, Dornhaus A, Ghani J, Serrano AR, Chittka L. 2005 Chemical compounds of the foraging recruitment pheromone in bumblebees. <i>Naturwissenschaften</i> 92: 371-374. doi: 10.1007/s00114-005-0002-0

450	67. Buchbauer G, Remberg B, Jirovetz L, Nikiforov A. 1995 Comparative headspace analysis of
451	living and fresh cut lime tree flowers (Tiliae flores). Flavour Frag. J. 10: 221-224. doi:
452	10.1002/ffj.2730100316
453	68. Knudsen JT, Eriksson R, Gershenzon J, Ståhl B. 2006 Diversity and distribution of floral
454	scent. Bot. Rev. 72: 1-120. doi: 10.1663/0006-8101(2006)72[1:DADOFS]2.0.CO;2
455	69. Mathon C, Edder P, Christen P, Bieri S. 2014 Unexpected Occurrence of Caffeine in Sleep-
456	Inducing Herbal Teas. Chimia 68: 705-709. doi: 10.2533/chimia.2014.705
457	70. Wright G, Baker D, Palmer M, Stabler D, Mustard JA, Power EF, Borland AM, Stevenson
458	PC. 2013 Caffeine in floral nectar enhances a pollinator's memory of reward. Science 339:
459	1202-1204. doi: 10.1126/science.1228806
460	71. Thomson JD, Draguleasa MA, Tan MG. 2015 Flowers with caffeinated nectar receive more
461	pollination. Arthropod Plant Interact. 9 : 1-7. doi: 10.1007/s11829-014-9350-z
462	
463	Figures:
464	Figures:
465	
465	Figure 1 : a) Silver Linden (<i>T. tomentosa</i> "Petiolaris") at Kew Gardens, UK; b) Chemicals implied in
466	bee deaths c) Buff-tailed bumblebee (<i>B. terrestris</i>) worker foraging on <i>T. tomentosa</i> ; d) Dead bees (<i>B. terrestria</i> , <i>B. humanum</i> , <i>B. humanum</i> , <i>Ania mallifere</i>) collected during and day (07/20/2016) under
467	terrestris, B. hypnorum, B. lucorum, Apis mellifera) collected during one day (07/29/2016) under
468	flowering <i>T. tomentosa</i> .
469	
470	Figure 2: Citation pattern of scientific papers discussing bee poisoning on <i>T. tomentosa</i> by mannose.
471	Underlined citations are original research studies investigating nectar mannose presence. Red
472	coloured publications suggest mannose as causative agent, blue coloured publications suggest
473	alternative causes.
474	
475	Table 1: Accounts of bee deaths on linden (<i>Tilia</i> sp.).

476

477 **Table 2**: Hypotheses explaining bee deaths on *Tilia*.







IN

Ĥ

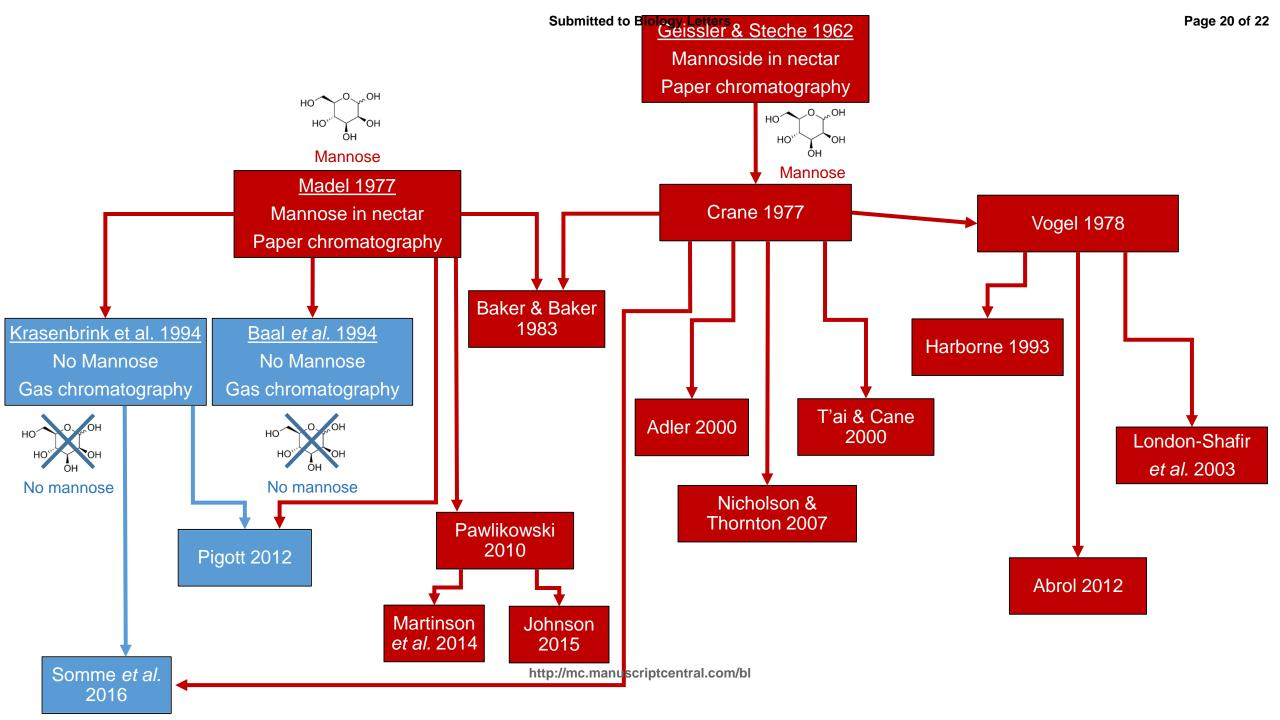


Table 1: Accounts of bee deaths on Linden (*Tilia* sp.) trees.

Tilia species	# dead bees	# trees	† bees/tree City	Country	Date	% Bombus	% Apis	main species	Notes	Reference
T. tomentosa	417	13	32 Bonn	Germany	29.07.1975	100%	0% /	B. terrestris	A. mellifera not recorded	Madel 1977
T. tomentosa	1937	2	968 Münster	Germany	14.07.2000	83%	17% <i>I</i>	B. terrestris		Illies 2005
T. tomentosa	1833	5	367 Eberswalde	East Germany	13.08.1987	79%	21% /	3. terrestris		Donath 1989
T. tomentosa	716	9	80 Berlin	East Germany	07.1988	61%	39% /	3. lucorum		Donath 1989
T. tomentosa	49	25	2 Casel	East Germany	08.08.1987	100%	0% /	3. lucorum	Incomplete collection?	Donath 1989
T. tomentosa	1637	1	1637 Steinfurt-Borghorst	Germany	07.1990	99.5%	0.5%	3. terrestris		Mühlen et al. 1994
T. tomentosa	1702	1	1702 Steinfurt-Borghorst	Germany	07.1991	?	? [3. terrestris	same tree as above	Mühlen et al. 1994
T. tomentosa	1412	1	1412 Steinfurt-Borghorst	Germany	07.1992	?	? [3. terrestris	same tree as above	Mühlen et al. 1994
T. tomentosa	2210	1	2210 Münster	Germany	07.1992	?	? [3. terrestris		Mühlen et al. 1994
T. tomentosa	300	1	300 Torun	Poland	2003	83%	17% <i>I</i>	3. terrestris		Pawlikowski 2010
T. tomentosa	1608	1	1608 Dülmen	Germany	07.1993	100%	0% 1	?	A. mellifera not recorded	Surholt & Baal 1995
T. tomentosa	1603	?	? Osnabrück	Germany	1994	100%	0% /	3. terrestris	A. mellifera not recorded	Zucchi 1996
T. tomentosa	141	1	141 Gera	East Germany	07.1989	89%	11%	3. terrestris	Incomplete collection	Breinl 1990
T. tomentosa "Petiolaris"	"hundreds"	1	"hundreds" Innsbruck	Austria	07.1994	?	? [Bombus spp.		Schedl 2015
T. tomentosa "Petiolaris"	403	1	403 Richmond	UK	05.08.2016	99%	1%	3. terrestris	Kew Gardens	H. Koch pers. obs.
T. tomentosa "Petiolaris"	?	1	? Tortworth	UK	1908	?	? '	?	dead bees "manured ground"	Elwes & Henry 1913
T. tomentosa "Petiolaris"	660	1	660 Gera	East Germany	07.1989	67%	33% /	3. terrestris	Botanical Garden	Breinl 1990
T. tomentosa "Petiolaris"	86	1	86 Gera	East Germany	07.1989	83%	17% /	3. terrestris	Incomplete collection	Breinl 1990
T. x euchlora	247	30	8 Luckau	East Germany	02.08.1987	71%	29% /	B. hypnorum		Donath 1989
T. x euchlora	82	11	7 Erfurt	East Germany	24.07.1988	93%	7% I	3. lapidarius		Donath 1989
T. x euchlora	983	1	983 Steinfurt-Borghorst	Germany	07.1990	97%	3% [3. terrestris		Mühlen et al. 1994
T. x euchlora	816	70	12 Gera	East Germany	07.1989	72%	28%	3. terrestris	Incomplete collection	Breinl 1990
T. x euchlora	336	1	336 Gera	East Germany	07.1989	89%	11%	3. terrestris	Incomplete collection	Breinl 1990
T. x euchlora	372	50	7 Gera	East Germany	07.1989	67%	33%	3. terrestris	Incomplete collection	Breinl 1990
T. cordata	10	1	10 Münster	Germany	22.06.2000	80%	20% /	3. terrestris		Illies 2005
T. cordata	534	4	134 Steinfurt-Borghorst	Germany	07.1990	77%	23% 1	?		Mühlen et al. 1994
T. cordata	12	1	12 Torun	Poland	2003	50%	50% l	3. terrestris		Pawlikowski 2010
T. cordata	50000	55	909 Wilsonville	USA	13.06.2013	100%	0% 1	B. vosnesenskii	Killed by Dinotefuran?	Black & Vaughan 2013
T. platyphyllos	40	2	20 Münster	Germany	15.06.2000	71%	29% /	3. terrestris		Illies 2005
T. platyphyllos	78	1	78 Berlin	East Germany	13.06.1988	5%	92%	A. mellifera		Donath 1989
T. platyphyllos	373	4	93 Steinfurt-Borghorst	Germany	07.1990	62%	38% 1	?		Mühlen et al. 1994
T. spp.	608	102	6 Linz	Austria	04.08.1978	41%	59%	A. mellifera	Incomplete collection	Pfitzner 1978

Table 2: Hypotheses explaining bee deaths on Tilia

Hypothesis	Prediction	Supporting evidence	Opposing evidence	Research need
1. Toxic <i>Tilia</i> metabolites	Toxic metabolites in <i>Tilia</i> nectar or pollen with lethal or sub-lethal effects on bees	Affected bees appear paralyzed before dying [13]; suggestion of mannose (toxic to bees) in <i>Tilia</i> nectar based on limited paper-chromatographic investigations [13,32]	No detection of mannose by gas- chromatography in <i>T. tomentosa</i> nectar or dead bees; no experimental evidence for toxicity of <i>T. tomentosa</i> nectar [31,36]	Detailed chemical analysis of <i>Tilia</i> pollen and nectar metabolites, experimental tests of toxicity
2. Insecticides	Insecticide (e.g. neonicotid) application to <i>Tilia</i> trees killing bee foragers	Prior application of neonicotinoids to <i>Tilia</i> recorded in isolated cases [19,48]	Phenomenon existed before use of neonicotinoids [12,13,24], most cases without known previous insecticide application (see Table 1)	Persistence of neonicotinoids in <i>Tilia</i> and exposure of bees from <i>Tilia</i> pollen and nectar when neonicotinoids are applied outside flowering period
3. Natural causes: Predators / old age	Dead bees due to background mortality from e.g. predators and old age	<i>T. tomentosa</i> flowers during the end of the colony cycle of some bumblebee species; birds and wasps observed preying on bees on flowering <i>Tilia</i> [25]	Majority of dead bees are not old, bee deaths also occur without predator attacks [25]	Additional quantification of background mortality from predation or old age of bees foraging on <i>Tilia</i>
4. Starvation	Dead bees due to Insufficient nectar resources during <i>T.</i> <i>tomentosa</i> flowering period causing starvation	Most deaths occur at end of <i>Tilia</i> flowering period when nectar production is very limited [26,56,57], foragers on <i>T. tomentosa</i> have depleted body sugar reserves [31], dying bees can recover when fed <i>Tilia</i> nectar [58], scarcity of alternative nectar resources during <i>T. tomentosa</i> flowering suggested [31,57]	Bee deaths can occur when alternative food sources are available [59,60]	Comparison of bumblebee mortality on <i>T. tomentosa</i> and nearby plants flowering simultaneously; comparison of colony resource intake and mortality in comparable landscapes with and without <i>T. tomentosa</i>
5. Chemical deception	Chemical deception (e.g. by volatiles, caffeine) causes overvaluation of <i>Tilia</i> as resource and increased foraging persistence once nectar is depleted, leading to starvation	Presence of caffeine in <i>Tilia</i> honey [49], caffeine modulates bee foraging, increasing persistent return to depleted food sources and causing overvaluation of sugar rewards [64,70,71], presence of volatile compounds in <i>Tilia</i> flower scent that act as foraging recruitment pheromones in bumblebees [49,66,67]	Known <i>Tilia</i> flower volatiles are common in plants not associated with bee deaths [68]	Analysis of volatiles from <i>T. tomentosa</i> flowers; exposure of bees to caffeine on <i>Tilia</i> and effects on foraging behaviour; interaction of <i>T.tomentosa</i> volatiles and caffeine in reward association learning
6. Interactive effects	Bee deaths due to interaction of factors in hypotheses 1-5	Plausible, but not investigated	Not investigated	Interactions between factors in hypotheses 1-5 should be studied